

Soda







Play made easy that's our Mission. We're one company providing all the products you need to find your outdoor playground space, including shades, pavilions, and site furniture. Join us in our mission to create environments that cultivate community and environments that cultivate community and environments in the easiest and most efficient way possible.

Learn more at superiorrecreational products.com/catalogs








# 

As experts in creating one of a kind playgrounds, our creative design team has been trusted with designing themes ranging from space to the ocean floor — and different activities, objects, and locations in between! We will work together to tell the wingwe story of your community through our themed playgrounds.

View our designs on page 22.





















## SUPPORTING inclusive play

The benefits of bringing your community together with an **inclusive playground** are immeasurable.

Inclusive play environments provide unique opportunities for individuals of all ages and abilities to engage in their right to play. Outdoor play environments that break down both physical barriers to access and social barriers to participation can unite communities in meaningful ways!

#### **POINTS TO CONSIDER**



#### **Access Points**

Provide multiple opportunities for individuals to independently access play and engage in intuitive play patterns.



#### Integration

Include play events that children of all abilities can access throughout the play environment in order to encourage inclusion among all children.



Offer a balance of play activities that support the physical, social-emotional, sensory, cognitive, and communicative needs of all children.




# EXSEL REL

Excellence in Recreation is a distinction program that seeks to recognize outdoor recreation spaces. Awarded sites are intentionally and thoughtfully designed around best practice design criteria that encourage community through:


- 1 Inclusiveness
- 2 Intergenerational Activities
- **3** Community Engagement

Visit superiorrecreational products.com/excellencerecreation-program to learn more.

























You want Moices. We've got them along with the design expertise to take your ideas and make them real. Whether you want long-lasting steel, recycled materials that stand up to harsh salt air, or an elaborate theme, let's combine your imagination with our expertise to reimagine the way children play.

#### **STEEL ADVENTURE SERIES**

This budget-friendly series (our PS3) offers design flexibility for small spaces, features integrated shade options, and uses no clamps or collars.

•3.5" Post System •Max 8' Deck Height •Designs for All Ages

#### **STEEL EXPEDITION SERIES**

With its sturdy design and C-line connection, this 5" steel post (our PS5) and deck system is easy to install, offers the most design flexibility, and is ideal for inclusive play designs.

•5" Post System •Max 8' Deck Height •Designs for Ages 2-12 Years

#### **THEMED SERIES**

There's no limit when designing a themed playground. Our talented team of skilled professionals can bring your ideas to life utilizing our Expedition or Recycled Series as the base.

•5" or 6" Post System •Max 8' Deck Height •Designs for All Ages

#### **RECYCLED SERIES**

Our recycled playgrounds are an ideal option for natural play or coastal environments. The decks, posts, and barriers utilize 100% recycled material.

•6" Post System •Max 8' Deck Height •Designs for All Ages

We've gone (even more) green. Check out our special section that features environmentally-friendly early childhood playground products powered by our Grounds For Play product line. Learn more on page 126.

There s no limit when creating a one of a kind playground. With the right space and budget, our team of creative designers can bring your ideas to life.

24 Steel

Recycled







	1 "
Want to see an overhead view?	S
See page 144	S

**SRPFX-50290-XX** Ages: 2-12 Years Use Zone: 35' x 25'

Superior Playorounds | 866.699.4339

MODEL	AGES	CAPACITY	SIZE	USE ZONE	FALL HEIGHT	EST. TIMBER COUNT	ADA
SRPFX-50290-XX	2-12	38	24′ x 13′	35′ x 25′	5′	24	Yes
SRPFX-50108-XX	2-12	114	41' x 20'	53' x 32'	6′	40	Yes
SRPFX-50043-XX	5-12	59	34' x 23'	46' x 35'	7′	35	Yes





MODEL AGES CAPACITY SIZE **USE ZONE** FALL HEIGHT EST. TIMBER COUNT ADA SRPFX-50325-XX 27' x 19' 39' x 30' 29 Yes SRPFX-50218-XX 5-12 30' x 23' 34 42' x 35' Yes

MODEL	AGES	CAPACITY	SIZE	USE ZONE	FALL HEIGHT	EST. TIMBER COUNT	ADA
SRPFX-50302-XX	5-12	42	33' x 29'	45′ x 39′	6′	34	Yes
SRPFX-50183-XX	2-12	68	33' x 23'	45′ x 35′	5′	33	Yes







П	Want to see an
П	overhead view?
	See page 144

MODEL	AGES	CAPACITY	SIZE	USE ZONE	FALL HEIGHT	EST. TIMBER COUNT	ADA
SRPFX-50308-XX	5-12	172	48' x 30'	61' x 42'	7′	42	Yes
SRPFX-50074-XX	5-12	88	40' x 23'	49′ x 33′	6′	38	Yes

MODEL	AGES	CAPACITY	SIZE	USE ZONE	FALL HEIGHT	EST. TIMBER COUNT	ADA
SRPFX-50305-XX	5-12	123	44′ x 31′	56' x 42'	7′	48	Yes
SRPFX-50222-XX	5-12	201	53' x 43'	66' x 57'	13′	51	Yes





Want to see an
overhead view?
See page 144.

MODEL	AGES	CAPACITY	SIZE	USE ZONE	FALL HEIGHT	EST. TIMBER COUNT	ADA
SRPFX-50240-XX	2-12	85	42′ x 29′	52′ x 41′	6′	40	Yes
SRPFX-50234-XX	5-12	39	24′ x 19′	35′ x 34′	10′	29	Yes
RFX-30076-B-XX	5-12	129	44' x 22'	59' x 34'	8′	43	Yes

RFX-30076-B-XX Ages: 5-12 Years







MODEL	AGES	CAPACITY	SIZE	USE ZONE	FALL HEIGHT	EST. TIMBER COUNT	ADA
RFX-30076-A-XX	2-12	53	20' x 16'	32′ x 29′	4'	24	Yes
RFX-20025-XX	2-5	35	21' x 17'	33' x 29'	4'	25	Yes

MODEL	AGES	CAPACITY	SIZE	USE ZONE	FALL HEIGHT	EST. TIMBER COUNT	ADA
RFX-30037-XX	2-12	81	38' x 22'	50′ x 34′	6′	37	Yes
RFX-30074-XX	5-12	140	64' x 44'	71' x 56'	7′	62	Yes







Want to see an
overhead view?
See page 144

MODEL	AGES	CAPACITY	SIZE	USE ZONE	FALL HEIGHT	EST. TIMBER COUNT	ADA
RFX-30038-XX	2-5	35	22' x 15'	34' x 27'	4'	26	Yes
RFX-30072-XX	5-12	140	64' x 44'	71' x 56'	7′	62	Yes

MODEL	AGES	CAPACITY	SIZE	USE ZONE	FALL HEIGHT	EST. TIMBER COUNT	ADA
RFX-30055-XX	5-12	232	54′ x 47′	66' x 59'	8′	60	Yes
RFX-30082-XX	5-12	99	31' x 28'	43' x 38'	6′	32	Yes









144
Want to see an
overhead view?
See nage 144

MODEL	AGES	CAPACITY	SIZE	USE ZONE	FALL HEIGHT	EST. TIMBER COUNT	ADA
RFX-30093-XX	2-12	67	33' x 20'	45′ x 32′	5′	32	Yes
RFX-30024-XX	2-12	80	29' x 27'	41' x 39'	5′	34	Yes

MODEL	AGES	CAPACITY	SIZE	USE ZONE	FALL HEIGHT	EST. TIMBER COUNT	ADA
RFX-30029-XX	5-12	120	49' x 37'	61' x 48'	7′	51	Yes
RFX-30099-XX	2-5	36	28' x 20'	40' x 32'	5′	30	Yes

# 

Our steel play structures are dwalde affordable, and the ultimate in commercial strength. These structures are perfect for all age ranges, any location, and are offered in a wide variety of colors.

**40** Nature Inspired

**42** Active Courses

**44** Classic Structures

**44** Ages 5-12 Years

**50** Ages 2-12 Years

**54** Ages 2-5 Years

58 Quick Ship



#### **Quick Ship Playgrounds**

If you're looking to add play value to your space quickly, purchase a structure from our quick ship program. These select items are ready to ship within ten business days.









PS5-71477 Age Group: 2-12 Years Use Zone: 36' x 32'

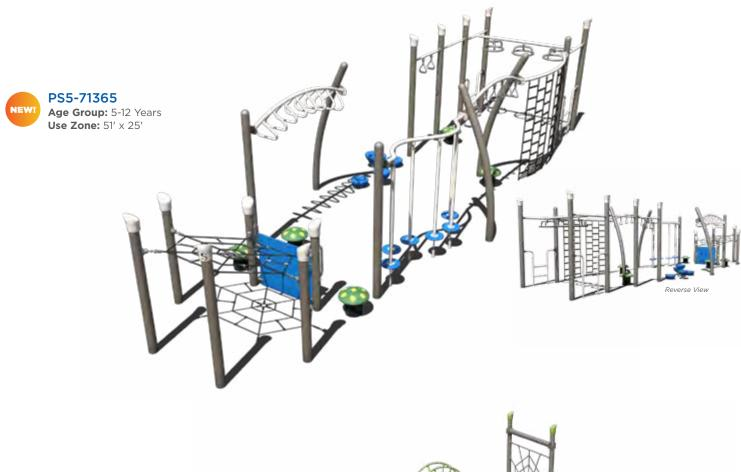




Want to see an
overhead view
See page 144.

1	MODEL	AGES	CAPACITY	SIZE	USE ZONE	FALL HEIGHT	EST. TIMBER COUNT	ADA
	SRPFX-50203-R2	2-5	35-40	27' x 21'	39′ x 33′	4′	30	Yes
	PS5-71464	5-12	35-40	39' x 17'	51' x 29'	6′	34	Yes
1	PS5-71477	2-12	25-30	24' x 20'	36' x 32'	5′	30	Yes







	MODEL	
Want to see an overhead view?	PS5-71361	
See page 144.	PS5-71365	
	PS5-71363	

MODEL	AGES	CAPACITY	SIZE	USE ZONE	FALL HEIGHT	EST. TIMBER COUNT
PS5-71361	5-12	30-35	28' x 43'	40′ x 55′	7′	45
PS5-71365	5-12	20-25	39' x 13'	51' x 25'	7′	35
PS5-71363	5-12	30-35	35' x 35'	47' × 47'	11′	43



866.699.4339





	Want to see an
l	overhead view?
	See page 144.

PS3-70058 Ages: 5-12 Years Use Zone: 43' x 34'-

MODEL	AGES	CAPACITY	SIZE	USE ZONE	FALL HEIGHT	EST. TIMBER COUNT	ADA
PS3-70058	5-12	30-35	31' x 22'	43' x 34'	5′	37	Yes
PS3-70845-1	5-12	15-20	27' x 19'	37' x 31'	7′	35	Yes
PS3-70836	5-12	65-70	35' x 29'	47' x 41'	7′	38	Yes







Want to see an
overhead view?
See page 144.

MODEL	AGES	CAPACITY	SIZE	USE ZONE	FALL HEIGHT	EST. TIMBER COUNT	ADA
PS3-71143	5-12	45-50	58' x 35'	70′ x 47′	8′	52	Yes
PS3-33726-1	5-12	45-50	37' x 22'	49' x 34'	6′	36	Yes



Want to	
overhead	d view?
See pag	ge 144.

	MODEL	AGES	CAPACITY	SIZE	USE ZONE	FALL HEIGHT	EST. TIMBER COUNT	ADA
n v?	PS3-71407	5-12	45-50	36' x 20'	48' x 32'	7′	35	Yes
	PS3-31596	5-12	35-40	18' x 34'	30' x 46'	7′	32	Yes

## 5-12 Years

PS3-70971 Age Group: 5-12 Years Use Zone: 29' x 29'

Available Without Shade PS3-70936-2







Want to see an overhead view?
See page 144.

MODEL	AGES	CAPACITY	SIZE	USE ZONE	FALL HEIGHT	EST. TIMBER COUNT	ADA
PS3-70971	5-12	20-25	17' × 17'	29' x 29'	7′	26	Yes
PS5-71482	5-12	25-30	29' x 27'	41' x 39'	8′	38	Yes





Want to see an overhead view?
See page 144.

MODEL	AGES	CAPACITY	SIZE	USE ZONE	FALL HEIGHT	EST. TIMBER COUNT	ADA
PS3-71488	5-12	40-45	28' x 20'	40′ x 32′	7′	33	Yes
PS5-70150	5-12	110-120	53' x 53'	65′ x 65′	8′	64	Yes







Want to see an
overhead view?
See page 144.
See page 144.

MODEL	AGES	CAPACITY	SIZE	USE ZONE	FALL HEIGHT	EST. TIMBER COUNT	ADA
PS3-70570	2-12	20-25	27' x 17'	39' x 29'	6′	28	Yes
PS3-33461-2	2-12	35-40	47' x 16'	59' x 28'	6′	39	Yes



Want to see an
overhead view?
See page 144.
See page 144.

MODEL	AGES	CAPACITY	SIZE	USE ZONE	FALL HEIGHT	EST. TIMBER COUNT	ADA
PS3-71449	2-12	40-45	32' x 21'	44' x 33'	5′	35	Yes
PS3-71462	2-12	45-50	29' x 19'	41' x 31'	4′	32	Yes

2-12 Years

#### PS3-31908

Age Group: 2-12 Years Use Zone: 35' x 29'

Available With a 5" Post PS5-31908



#### PS3-31723

Age Group: 2-12 Years **Use Zone:** 37' x 22'

Available With a 5" Post PS5-31723







ADA

Yes

Yes

	MODEL	AGES	CAPACITY	SIZE	USE ZONE	FALL HEIGHT	EST. TIMBER COUNT	
Want to see an overhead view?	PS3-31908	2-12	35-40	23' x 17'	35′ x 29′	4'	32	
See page 144.	PS3-31723	2-12	25-30	25' x 10'	37' x 22'	6′	25	





Want to see an	MODEL	AGES	CAPACITY	SIZE	USE ZONE	FALL HEIGHT	EST. TIMBER COUNT	ADA
Want to see an overhead view?	PS3-71459	2-12	25-30	25' x 21'	37′ x 33′	5′	31	Yes
See page 144.	PS5-71105	2-12	50-60	39' x 39'	51' x 51'	7′	47	Yes

Superior Playgrounds | 866.699.4339





Want to see an overhead view?
See page 144.

MODEL	AGES	CAPACITY	SIZE	USE ZONE	FALL HEIGHT	EST. TIMBER COUNT	ADA
PS3-33794	2-5	20-25	14′ x 13′	26' x 25'	3′	22	Yes
PS3-71586	2-5	25-30	17' × 16'	29' x 28'	4'	23	Yes

#### PS3-71043

Age Group: 2-5 Years Use Zone: 34' x 33'

Available Without Shade PS3-71043-1







Want to see an overhead view?
See page 144.

MODEL	AGES	CAPACITY	SIZE	USE ZONE	FALL HEIGHT	EST. TIMBER COUNT	ADA
PS3-71043	2-5	30-35	22' x 21'	34' x 33'	4'	29	Yes
PS3-71039	2-5	20-25	24' x 13'	36' x 25'	3'	27	Yes

### 2-5 Years

PS3-71098 Age Group: 2-5 Years Use Zone: 38' x 31'







Mant to see an	MODEL	AGES	CAPACITY	SIZE
Want to see an overhead view?	PS3-71098	2-5	30-35	26' x 19'
See page 144.	PS3-71401	2-5	35-40	18' x 21'

MODEL	AGES	CAPACITY	SIZE	USE ZONE	FALL HEIGHT	EST. TIMBER COUNT	ADA
PS3-71098	2-5	30-35	26' x 19'	38′ x 31′	3'	30	Yes
PS3-71401	2-5	35-40	18' x 21'	30' x 33'	3′	27	Yes





	MODEL	AGES	CAPACITY	SIZE	USE ZONE	FALL HEIGHT	EST. TIMBER COUNT	ADA
Want to see an overhead view?	PS3-31400-1	2-5	20-25	24′ x 15′	36′ x 27′	5′	34	Yes
See page 144.	PS3-71493	2-5	25-30	30' x 16'	42' x 28'	4'	33	Yes

### Quick Ship

Our Quick Ship Program offers six different play structures in Forest or Circus color schemes that ship within ten days excluding holidays.

#### PS3-70693

Age Group: 2-5 Years Use Zone: 32' x 22'





#### PS3-70675

Age Group: 2-12 Years **Use Zone:** 42′ x 30′





#### PS3-31905

Age Group: 2-12 Years Use Zone: 30' x 30'





#### Want to see an overhead view? See page 144.

7	MODEL	AGES	CAPACITY	SIZE	USE ZONE	FALL HEIGHT	EST. TIMBER COUNT	ADA
	PS3-70693	2-5	15-20	20' x 10'	32' x 22'	3'	22	Yes
	PS3-70675	2-12	35-40	30' x 18'	42' x 30'	6′	30	Yes
_	PS3-31905	2-12	20-25	18' x 18'	30' x 30'	7′	25	Yes

#### PS3-70645

Age Group: 5-12 Years Use Zone: 30' x 34'





#### PS3-32207

Age Group: 5-12 Years **Use Zone:** 30′ x 30′





#### PS3-71103

**Age Group:** 5-12 Years **Use Zone:** 30' x 35'





Want to see an overhead view?
overnead view?
See page 144.

1	MODEL	AGES	CAPACITY	SIZE	USE ZONE	FALL HEIGHT	EST. TIMBER COUNT	ADA
	PS3-70645	5-12	25-30	18' x 22'	30′ x 34′	7′	28	Yes
	PS3-32207	5-12	15-20	18' x 18'	30' x 30'	7′	27	Yes
	PS3-71103	5-12	30-35	18' x 23'	30' x 35'	7'	30	Yes

# EARL CHILL

Our plastic structures are the ideal choice for your littlest users. They offer age appropriate challenges including steps, slides, and other fun elements in creative, compact forms. You'll love the uniqueness of these activity-driven structures.

**62** Tot-Trek

64 Adventures in Growing®

**66** Discovery Centers



# **Early Childhood**

## Structures Modular Tot-Trek engless configurations

Start with the Tot-Trek base unit and add on different play components based on your area's size and your budget. While you can design your own, check out three sample structures to the right. Available in a primary or natural color scheme.















Single Unit Structure: TFR0520XX Structure Size:  $8' \times 6'$ 





**Double Unit** 

Structure: TFR0533XX Structure Size: 12' x 8'







Triple Unit Structure: TFRO518XX Structure Size: 14' x 15'



MODEL	AGES	CAPACITY	SIZE	INCLUDES
TFR0520XX	6-23 Months	5	8' x 6'	Stairs, Slide, Bubble Window, Texture Panel, Climber
TFR0533XX	6-23 Months	10	12' x 8'	Single Unit + Bridge, Climber, Stairs, Activity Panels
TFR0518XX	6-23 Months	15	14' x 15'	Double Unit + Crawl Tube, Slide, Activity Panels

### Structures Adventures in Growing® educational and interactive













AIGO10 Age Group: 6-23 Months Use Zone: 4' x 15'



AIGO31 Age Group: 6-23 Months Use Zone: 24' x 21'









MODEL	AGES	CAPACITY	SIZE	USE ZONE	INCLUDES
AIG010	6-23 Months	5-10	11′ x 2½′	4' x 15'	Slide, Crawl Through Panel, Stairs
AIG031	6-23 Months	5-10	11′ x 8½′	24' x 21'	Slide, Stairs, Spin & Find, Texture Climber, Bongo Panel, Texture Panel
AIGO40	6-23 Months	5-10	11' x 12'	24' x 25'	Slide, Stairs, Spin and Find, Texture Climber, Bongo Panel, Texture Panel, Shape Spinners, Arch Climber, Sound Cylinder, Bead Panel

## Structures Discovery Centers affordable play option

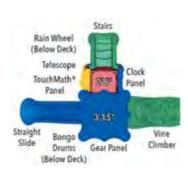
These units offer standards-based developmental and educational activities. They are easy to assemble and come with a 10-year limited warranty on upright posts and a 5-year limited warranty on plastic. Colors are shown. Mounting options available are ground spike or anchor bolt. Inquire about part numbers for each.

#### **Discovery Center 2**

**Structure:** Inquire for part number Age Group: 2-5 Years

**Use Zone:** 22' × 27'





Discovery Center 4
Structure: Inquire for part number

Age Group: 2-5 Years **Use Zone:** 27' x 28'



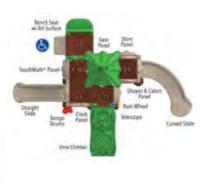


#### **Discovery Center 5**

Structure: Inquire for part number Age Group: 2-5 Years

**Use Zone:** 28' x 31'





MODEL	AGES	CAPACITY	USE ZONE	FALL HEIGHT	MOUNTING
Discovery Center 2	2-5	10-15	22' x 27'	3′ 1.5″	Ground Spike or Anchor Bolt
Discovery Center 4	2-5	15-20	27' x 28'	3′ 1.5″	Ground Spike or Anchor Bolt
Discovery Center 5	2-5	20-25	28' x 31'	3′ 9″	Ground Spike or Anchor Bolt

#### Seedling

Structure: Inquire for part number **Age Group:** 6-23 Months **Use Zone:** 13' 7" x 13' 5"





#### **Super Sprout**

Structure: Inquire for part number Age Group: 6-23 Months

**Use Zone:** 14' 2" × 10' 5"

Meets ASTM F1487 Standards



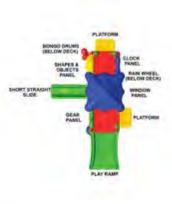


#### **Sapling**

Structure: Inquire for part number Age Group: 6-23 Months

**Use Zone:** 14′ 5″ x 19′ 6″





MODEL	AGES	CAPACITY	USE ZONE	FALL HEIGHT	MOUNTING
Seedling	6-23 Months	8-10	13′ 7″ × 13′ 5″	1′ 10″	Ground Spike or Anchor Bolt
Super Sprout	6-23 Months	6-8	14′ 2″ × 10′ 5″	1′ 3″	Ground Spike or Anchor Bolt
Sapling	6-23 Months	15-25	14′ 5″ x 19′ 6″	1′ 10″	Ground Spike or Anchor Bolt

# 

It's easy to underestimate the value of freestanding play. These products challenge a child's physical capabilities but also encourage sensory cognitive social emotional, and communicative development.

Swings

73 Climbers

Motion

Outdoor Games

Overhead Ladders

Dramatic Play

Slides

90 Natural Elements

Musical Play











### **Swings** Swing Frames

#### **Single Post Swing Frames**

Constructed from 5" (without shade) or 6%" (with shade) diameter steel, these frames feature an 8' height and are available with or without shade. Version with shade is IPEMA Certified and ASTM F1487-17 Compliant.

### Without Shade

Bays	Item Number	Use Zone
1	TFR0622XX	24' x 32'
2	TFR0623XX	36′ x 32′
3	TFR0624XX	47' x 32'
4	TFR0625XX	59′ x 32′
Add-A-Bay	TFR0627XX	Add 11' x 32'

#### With Standard Shade

Bays	Item Number	Use Zone
1	RSW23516G	24' x 32'
2	RSW3516G	36' x 32'
3	RSW46516G	47' x 32'
4	RSW5816G	58′ x 32′

### **NEW!** With Arched Shade

Bays	Item Number	Use Zone
1	ASW25516G	24' x 32'
2	ASW3716G	35.5′ x 32′
3	ASW48516G	47' x 32'
4	ASW6016G	58.5′ x 32′



#### **NEW!** Add-On Cantilever Swing

Our Cantilever Swing is an add-on swing option for our Single Post Swing Frame Without Shade. Includes a bucket seat, fittings, and horizontal arm.

Ages 6-23 MonthsAges 24-47 MonthsModel: EFR0150XXModel: EFR0148XX

#### **Arch Swing Frame**

Constructed from  $3.5^{\prime\prime}$  or  $5^{\prime\prime}$  diameter steel, these frames feature an  $8^{\prime}$  height and are for use with swing seats or tire swings.

### **For Traditional Swing Seats**

Post Size	Bays	Item Number	Use Zone
	1	TFR3501XX	24' x 32'
	2	TFR3502XX	36′ x 32′
3.5"	3	TFR3503XX	48′ x 32′
	4	TFR3504XX	58′ x 32′
	Add-A-Bay	TFR3500XX	Add 11' x 32'
	1	EFR0116XX	24' x 32'
	2	EFR0117XX	36′ x 32′
5"	3	EFR0118XX	48' x 32'
	4	EFR0119XX	58′ x 32′
	Add-A-Bay	EFR0120XX	Add 11' x 32'

### **Arch Swing Frame** (continued)

#### For Tire Swings

Our tire swing frame is made from 5" steel tubing.

Bays	Item Number	Use Zone
1	90015991XX	22' x 28'
2	90015992XX	22' x 44'
3	90015993XX	22' x 59'
4	90015994XX	22' x 74'
Add-A-Bay	90945900XX	Add 11' x 22'

### **Standard Swing Frames**

Constructed from 2 ¾" galvanized steel tubing with cast aluminum junctions, these swing frames feature an 8' or 10' height. The part numbers below are for galvanized frames. To order a powder coated frame for an upcharge, replace "XX" with "PC" in the part numbers below.



### Bi-Pod

Available in an 8' height only.

Bays	Item Number	Use Zone
1	90015401XX	25' x 32'
2	90015402XX	36′ x 32′
3	90015403XX	47' x 32'
Add-A-Bay	90915400XX	Add 11' x 32'

#### Tri-Pod

Heigh	t Bays	Item Number	Use Zone
	1	90015301XX	33' x 32'
8′	2	90015302XX	45′ x 32′
0	3	90015303XX	56′ x 32′
	Add-A-Bay	90015300XX	33' x 32'
	1	90015311XX	36′ x 40′
10′	2	90015312XX	47' x 40'
	3	90015313XX	58′ x 40′
	Add-A-Bay	90015391XX	Add 11' x 32'



### Inclusive! Inclusive Team Swing

Available in 3.5" or 5" arch swing frame and with a green or orange seat. Has an 8' height.

Seat Color	Frame	Standard	Add-A-Bay
Green Seat •	3.5"	PLD0018GRXX	PLD0019GRXX
	5"	PLD0021GRXX	PLD0022GRXX
Orango Soat	3.5"	PLD00180RXX	PLD0019ORXX
Orange Seat	5"	PLD0021ORXX	PLD0022ORXX









### **Swings** Swing Seats & Mat Accessories

### See Me Swing

The See Me Swing is designed to allow adult and child to swing while face to face.

Ages 6-23 Months Model: TFR0660XX

Ages 24-47 Months Model: TFR0662XX



## **Belt Seats**

Our molded belt seats feature galvanized triangle hardware and high carbon steel spring inserts to resist vandalism. Available in red, yellow, green, blue, black, and tan. Galvanized or Yellow PVC coated chain is available. Sold as a set of two.

Chain Type	Chain Link	Item Number
Galvanized •	8′	90015108XX
Galvanized	10′	90015110XX
Yellow PVC.	8′	90015208XX
reliow PVC	10′	90015210XX

### **Bucket Seats**

Our full bucket seats feature high backs and full stainless steel inserts. These seats are available as for ages 24-47 months with 54" chain in red, yellow, green, blue, or black. Sold as a set of two.

Chain Type	Item Number
Galvanized	90015130XX
Yellow PVC	90015230XX



### **Tire Swing Seats**

Includes black, roto-molded plastic tire, galvanized chain, and hardware. Order one per swing bay. Model: TFR0612XX



### Inclusive!

### **Inclusive Swing Seat Set**

This seat is designed for children aged 2-5 or 5-12 who need support to maintain a seated position. Each seat comes with galvanized chain. Available in any rotomolded plastic color with a yellow or beige brace.

Ages	Item Number
2-5	BSIS-25
5-12	BSIS-512



#### **Beveled Swing or Slide Mat**

Our 40" x 40" x 1 ½" beveled swing mat is great for areas where loose fill surfacing is used to help minimize the displacement of surfacing. Model: WM-05



#### **NEW!** Spinner Mat

This 8' octagonal mat is ideal for spinners. It features an 6-inch hole in the center. Model: TFR0718XX

### **Climbers** Ascend Rope Climbers



#### **Ascend Tower**

Ages: 5-12

### 11' Tower

Model: RC-101-1SR Use Zone: 27' 2" x 27' 2" Fall Height: 6'

#### 13' Tower

Model: RC-101SR Use Zone: 30' 7" x 30' 7" Fall Height: 6'

#### 15' Tower

Model: RC-102-1SR Use Zone: 37' 6" x 37' 6" Fall Height: 7'

#### 19' Tower

Model: RC-102SR Use Zone: 44' 6" x 44' 6" Fall Height: 7'

### 25' Tower (shown)

Model: RC-103SR Use Zone: 52' 2" x 52' 2" Fall Height: 7'

### **Ascend Conquer**

Ages: 5-12

### 9' Conquer

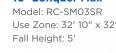
Model: RC-SM02SR Use Zone: 26' 5" x 26' 5" Fall Height: 5'

### 10' Conquer

Model: RC-SM01SR Use Zone: 26' 7" x 24' 7" Fall Height: 6'



Model: RC-SM03SR Use Zone: 32' 10" x 32' 10" Fall Height: 5'





Ages: 5-12

### 9' Web Whirl (shown)

Model: RC-1200SR Use Zone: 18' 7" x 18' 7" Fall Height: 4'

### 10' Web Whirl

Model: RC-2000-FSR Use Zone: 22' 10" x 22' 10" Fall Height: 7'

#### 14' Web Whirl

Model: RC-2100-FSR Use Zone: 22' 10" x 22' 10" Fall Height: 10'



### **Climbers** Ascend Rope Climbers

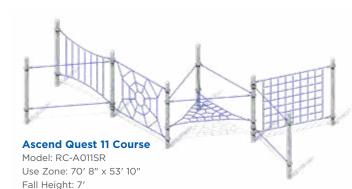
# **Ascend Quest 5 Course**

Model: RC-A005SR Use Zone: 70' 8" x 53' 10" Fall Height: 7' Ages: 5-12



### **Ascend Quest 8 Course**

Model: RC-A008SR Use Zone: 34' 7" x 32' 5" Fall Height: 7' Ages: 5-12



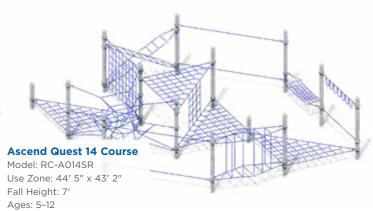
**Ascend Quest 7 Course** 

Model: RC-A007SR Use Zone: 26' 8" x 26' 8" Fall Height: 7' Ages: 5-12

Ages: 5-12

### **Ascend Quest 9 Course**

Model: RC-A009SR Use Zone: 44' 5" x 42' 3" Fall Height: 7' Ages: 5-12





### **Climbers** Ascend Rope Climbers







### **Ascend Thrill Tower** Model: RC-X2SR Use Zone: 23' 3" x 22' 11" Fall Height: 10' Ages: 5-12



**Ascend Dual Treefort** Model: RC-NTS2001 Use Zone: 38' 5" x 36' 9" Fall Height: 7' Ages: 5-12



**Ascend Thrill X Tower** Model: RC-1601-1SR Use Zone: 22' 10" x 22' 10" Fall Height: 6' Ages: 5-12





**Ascend Treefort** Model: RC-NTS1002 Use Zone: 35' 10" x 29' 7" Fall Height: 7'

Ages: 5-12

### **Ascend Overlook**

Ages: 5-12

Fall Height: 7'

Ages: 5-12

## With Slide Model: RC-SH102SR Fall Height: 7' Use Zone: 38' 7" x 27' 4"

Without Slide Fall Height: 5' Use Zone: 22' 10" x 22' 10"

Playgrounds | 866.699.4339

### **Climbers** Ascend Rope Climbers



### Model: RC-RW1003SR Use Zone: 27' 9" x 25' 10" Fall Height: 2' Ages: 5-12





Model: RC-RW1001SR Use Zone: 26' 8" x 13' 6" Fall Height: 2' Ages: 5-12



Model: RC-7002HSR Use Zone: 32' 2" x 15' 5' Fall Height: 6' Ages: 5-12



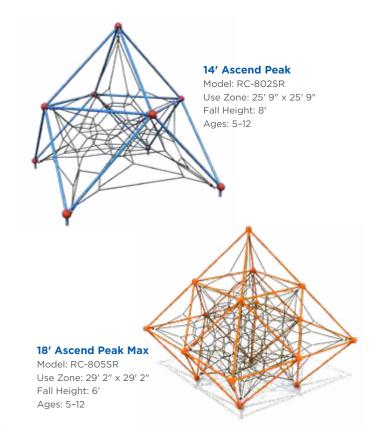
Model: RC-RW1002SR Use Zone: 34' 5" x 20' 6" Fall Height: 2' Ages: 5-12



Model: RC-7003HSR Use Zone: 42' x 15' 5" Fall Height: 6' Ages: 5-12

### **Climbers** Ascend Rope Climbers





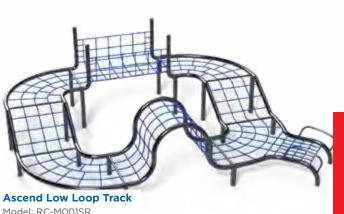


Model: RC-R001SR Use Zone: 53' 1" x 40' 10" Fall Height: 7' Ages: 5-12





Use Zone: 40' 10" x 40' 10" Fall Height: 8' Ages: 5-12

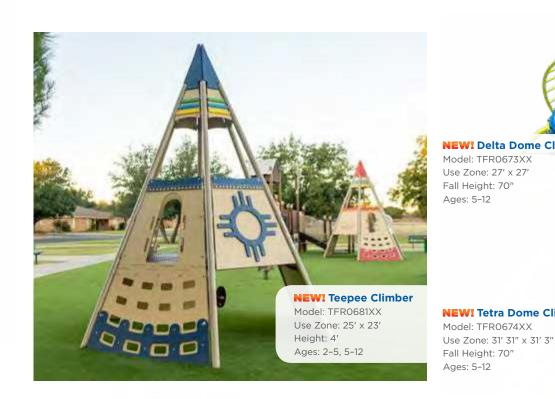



Model: RC-M001SR Use Zone: 31' 3" x 28' 1" Fall Height: 5' Ages: 5-12

Ages: 5-12



### **Climbers** Freestanding Climbers







### **Mountain Climber**

Ages: 5-12

Single (Pictured) Model: TFR15831XX Use Zone: 16' x 6'

Double Model: TFR14201XX Use Zone: 37' x 20'



### **Hump Camel Climber**

Use Zone: 17' x 14'

Single Model: TFR16968XX Ages: 5-12

Junior (Pictured) Model: TFR16985XX



### **Zany Zipper Arch** Climber

Model: 90007113XX

Use Zone: 28' x 14' Ages: 5-12



### **Fire Station Climber**

Model: TFR05580XX Use Zone: 26' x 26' Ages: 5-12



### **Chain Climbing Wall** Use Zone: 20' x 12'

Ages: 5-12 3.5" Post Model: 90007103XX

5" Post Model: 90007003XX



### **Vertical Spider Net Climber**

Model: EFR0103XX Use Zone: 21' x 12' Fall Height: 9' Ages: 5-12



### **Camel Back Kids** Climber

Model: 90007112XX Use Zone: 27' x 15' Ages: 5-12



**Parallel Bars** 

Ages: 2-5, 5-12

Model: 9000001XX

#### **Hex Net Climber** Use Zone: 20' x 19'

Ages: 5-12

Standard Model: EFR0101XX Fall Height: 3'

Rise Model: EFR0109XX Fall Height: 4'



### **Bubble Storm Climber**

Model: AFR0158XX Use Zone: 22' x 22' Ages: 5-12



### **Chain Link Circle**

Model: TFR08828XX Use Zone: 24' x 24' Ages: 5-12



### **8-Section Bubble Wall**

Circle Model: EFR0070XX Use Zone: 26' x 26'

Ages: 5-12



### **Lateral Rock Wall**

Model: RECF0043XX Use Zone: 21' x 13' Ages: 5-12



### **4-Section Bubble Wall**

Model: EFR0068XX Use Zone: 14' x 30' Ages: 5-12



### **Moon Crater** Model: TFR0655XX

Use Zone: 21' x 21' Height: 4 1/2" Ages: 2-5, 5-12 Only available in colors shown



### **Climb & Discover Cave**

**Half Bubble Wall** 

Model: AFR0090XX

Use Zone: 14' x 30'

Ages: 2-5

Use Zone: 20' x 21' Ages: 2-12

**Primary Hand Holds:** TFR0613XX

Natural Hand Holds: TFR0614XX

### **Climbers** Freestanding Climbers



### **Mole Hill** Model: 87000010XX Use Zone: 26' x 26' Height: 6' Ages: 5-12







### **Tri-Pent** Model: 87000023XX Use Zone: 21' x 21' Height: 4' Ages: 5-12



Hump Model: 87000020XX Use Zone: 24' x 24' Height: 2' Ages: 5-12



**Half Arch** Model: 87000014XX Use Zone: 26' x 20' Height: 5' Ages: 5-12



Tri-Hex Model: 87000022XX Use Zone: 18' x 15' Height: 4' Ages: 5-12



Mound Model: 87000016XX Use Zone: 27' x 27' Height: 8' Ages: 5-12



**Mini Half Dome** Model: 87000026XX Use Zone: 20' x 18' Height: 6' Ages: 5-12



Mini Arch Model: 87000011XX Use Zone: 20' x 17' Height: 4' Ages: 5-12



More designs online!

Mountain Model: 87000021XX Use Zone: 27' x 27' Height: 11' Ages: 5-12

### **Motion** Spinners & Motion





### Inclusive!

### **NEW!** Inclusive Atom Spinner

Model: TFR0659XX Ages: 2-5, 5-12 Capacity: 6

Use Zone: 9'+ Radius Recommended



**Rota Rock** Model: PLD0011XX Use Zone: 18' x 18'



Spinner Model: PLD0004XX Use Zone: 14' x 14' Ages: 2-12



**Aero Whirl** Model: PLD0007XX Use Zone: 23' x 23' Ages: 5-12



Inclusive! **NEW!** Sensory Roller Table Model: TFR0682XX Use Zone: 22' 4" x 14' 8"

Ages: 2-12



**Gravity Bowl** Model: PLD0005XX Use Zone: 17' x 17' Ages: 2-12



Orbit Model: PLD0009XX Use Zone: 18' x 18' Ages: 5-12

Superior Playgrounds | 866.699.4339

### **Motion** Spinners





Inclusive!

### **Inclusive Orbit**

Model: PLD0010XX Use Zone: 20' x 20' Ages: 5-12

**Designed for Wheelchair Access** 



**Cozy Pod Spinner** Model: TFR0638XX

Use Zone: 22' x 22' Ages: 2-12 Only available in colors shown



Whirl & Twirl

Model: TFR0615XX Use Zone: 15' 7" x 15' 7" Ages: 5-12



**Hurricane Spinner** 

Model: TFR16610XX Use Zone: 18' x 18' Ages: 5-12



**Spin About** 

Model: TFR08714XX Use Zone: 14' x 14' Ages: 5-12 Also available with sports themes



**Tea Cup Spinner** 

Model: TFR17548XX Use Zone: 16' 4" x 16' 4" Ages: 2-12



**Surf Rider** 

Model: 90018002XX Use Zone: 14' x 17' Ages: 5-12

### **Motion** Spring Riders





Pig Rider

Model: TFS0027XX Use Zone: 17' x 17' Ages: 12-23 Months, 2-5



**Horse Rider** 

Model: TFS0026XX Use Zone: 17' x 17' Ages: 12-23 Months, 2-5



**Alligator Rider** 

Model: TFR0510XX Use Zone: 17' x 17' Ages: 2-5



**Bear Rider** 

Model: TFS0020XX Use Zone: 17' x 17' Ages: 12-23 Months, 2-5



**Stegosaurus Rider** 

Model: TFS0032XX Use Zone: 17' x 17' Ages: 12-23 Months, 2-5



**Lion Rider** 

Model: TFS0028XX Use Zone: 17' x 17' Ages: 12-23 Months, 2-5



**Trout Rider** 

Model: TFS0029XX Use Zone: 17' x 17' Ages: 12-23 Months, 2-5



**Blue Tang Rider** 

Model: TFS0040XX Use Zone: 16' x 14' Ages: 2-5



**Wally the Whale Rider** 

Model: 90018201XX Use Zone: 17' x 17' Ages: 2-12



Freddie the Frog Rider

Model: 90018202XX Use Zone: 17' x 17' Ages: 2-12

Superior Playgrounds | 866.699.4339

## **Moon Buggy** Use Zone: 17' x 17' Ages: 6-23 Months, 2-5 1 Seat: TFS0036XX 2 Seat: TFS0031XX

### **Motorcycle Rider**

Use Zone: 17' x 17' Ages: 2-5 1 Seat: TFS0025XX 2 Seat: TFS0023XX



Use Zone: 17' x 17' Ages: 2-5



**Fire Truck Rider** 

Model: TFS0022XX Use Zone: 17' x 17' Ages: 2-5



**Police Rider** 

Model: TFS0014XX Use Zone: 17' x 17' Ages: 2-5



**Rocket Rider** 

Model: TFS0037XX Use Zone: 17' x 17' Ages: 2-5



**Jet Rider** 

Model: 90018316XX Use Zone: 17' x 17' Ages: 2-5



**Shuttle Rider** 

Model: 90018315XX Use Zone: 17' x 17' Ages: 2-5



### **Retro Rocker**

Model: 90018204XX Use Zone: 13' x 17' Ages: 2-5



### **NEW!** 4-Seat See-Saw

Model: TFR0684XX Use Zone: 21' x 14' Ages: 2-5, 5-12



### **Classic Teeter II**

Model: 90017009XX Use Zone: 22' x 13' Ages: 5-12

### **Motion & Outdoor Games** Zip Line, Dasiy*Dash*™ & Sport Games







### **Soccer Goals Set**

Model: 60019202XX Ages: 2-5, 5-12 Dimensions: 12' x 6' height Includes two goals with nets

Need replacement nets? Order MSC-1585XX



**Triple Toss** 

Model: TRT-10

Ages: 2-5, 5-12

### **Tether Ball**

Model: 60019301XX Ages: 2-12

Replacement Ball with Cord Standard Ball 60019311XX Fireball 60019411XX

## **Cozy Camper** Model: DRM00059XX Ages: 2-5, 5-12 Clearance Zone: 26' x 19



Tri-Rung Model: AFR0110XX Use Zone: 16' x 21'

Ages: 5-12

360° Orbital Ladder

Model: EFR0072XX Use Zone: 23' x 21' Ages: 5-12



Ages: 5-12 **1 Bar:** AFR0039XX 2 Bars: AFR0122XX 3 Bars: AFR0124XX

### **NEW!** Rockface Climber

Model: TFR0664XX Use Zone: 21' x 17' Ages: 5-12



**Trapeze Ring** 

Model: AFR0098XX Use Zone: 16' x 21' Ages: 5-12



**Over Under** 

Model: AFR0165XX Use Zone: 21' x 18' Ages: 5-12



10' Track Glide

Model: AFR0118XX Use Zone: 16' x 21' Ages: 5-12



**Three Wheel Swinger** 

Model: AFR0116XX Use Zone: 16' x 21' Ages: 5-12



**Loop Rung** 

Model: AFR0104XX Use Zone: 16' x 21' Ages: 5-12

### **Wavy Rung**

Model: AFR0114XX Use Zone: 16' x 21' Ages: 5-12



Model: TFR16928XX Use Zone: 23' x 16' Ages: 5-12



Jr. Horizontal Ladder

Model: 90009000XX Use Zone: 24' x 15' Ages: 5-12



**Dramatic Play Play Vehicles** 

**NEW!** Ambulance

Spring Mounted: 46520 Post Mounted: 47507 Ages: 2-5 Use Zone: 20' x 16'



#### **NEW!** Off-Road Military

Vehicle

**Metro Fire Truck** 

\*Use Zone: 20' x 16'

Ages: 2-5

Spring Mounted Model: 46514\*

Post Mounted Model: 49220

Model: RECF0032XX Ages: 2-12



Clearance Zone: 16' x 12'



**Off-Road Truck** 

Model: 49222 Ages: 2-5 Clearance Zone: 16' x 11'



Safari Off-Road Vehicle

Model: TFR0541XX Dimensions: 8' x 4' x 4 3/4' Ages: 2-12



### **School Bus**

Spring Mounted: 46515\* Post Mounted: 49221 Ages: 2-5 \*Use Zone: 20' x 16'



### **NEW!** Rescue Boat

Model: RECF0049XX Ages: 2-12 Clearance Zone: 25' x 17'



### **Tiny Tug**

Model: DRM00042XX Ages: 2-5 Clearance Zone: 17' x 13'

What's the difference between a use zone and a clearance zone? A use, or safety, zone is the amount of required clear



Includes: Freestanding Gas Station Façade, Freestanding Store Front, a pair of Talk Tubes, and your choice of three Traffic Signs

Rubber track and Ground Level Arch Bridge not included.



**Standard Gas Station Façade** 

Model: 90000004XX Ages: 2-5, 5-12



**Ground Level Arch Bridge** 

Model: AFR0008XX Ages: 2-12



### **Talk Tube**

Ages: 2-5, 5-12 Mount: In-ground 3.5" Post: TFR04700XX **5" Post:** TFR04699XX

### **Traffic Signs**



Model: TFR12150XX

Size: 24" x 24"



**Traffic Light** Model: TFR16072XX

Size: 10" x 32"





Model: TFR09022XX Size: 241/4" x 241/4"



### **Slides** Freestanding Slides

Slides provide healthy physical challenges and promote balance and coordination.




### 90° Curve Slide

Model: AFR0216XX Use Zone: 18' x 24' Height: 3'



### **Double Curve Slide**

Model: AFR0220XX Use Zone: 19' x 29' Height: 5' Ages: 5-12



Straight Chute Slide

Ages: 2-5, 5-12 (Depending on the Deck Height Chosen)

Deck Height	Item Number	Use Zone
3′	AFR0221XX	17' × 24'
4′	AFR0222XX	17' x 27'
5′	AFR0223XX	17' x 28'
6′	AFR0224XX	17' x 29'

**Open Spiral Slide** 

Model: AFR0243XX Use Zone: 18' x 25' Height: 6' Ages: 5-12

### **Right & Left Curve Slide**

Ages: 2-5

	Curves To	Item Number	Use Zone
	Left	AFR0217XX	18' x 28'
4′	Right	AFR0218XX	18' x 28'

### **Straight Slide**

Ages: 2-5, 5-12 (Depending on the Deck Height Chosen)

Deck Height	Item Number	Use Zone
3'	AFR0211XX	16′ x 24′
4'	AFR0212XX	16′ x 27′
5′	AFR0213XX	16' x 29'
6′	AFR0214XX	16′ x 30′







Model: TFR08297XX Size: 24" x 24"

No Parking Model: TFR12151XX Size: 20" x 24"



### **Natural Elements**

### Nature-Inspired Play

These climbers are made from durable glass fiber reinforced concrete.

### A. Large Climbing Boulder

Use Zone: 19'7" x 17'5" Height: 8' Ages: 5-12

Granite: GRN-LG Sandstone: SND-LG

#### **B. Small Climbing Boulder**

Use Zone: 18'1" x 17'7" Height: 3' Ages: 2-5, 5-12

Granite: GRN-SM Sandstone: SND-SM

#### C. Pike's Peak

Model: UP503 Height: 3' Ages: 5-12 Includes: Small Granite Boulder and V Ladder Net

### **D. Medium Climbing Boulder**

Use Zone: 18'6" x 17' Height: 5' Ages: 2-5, 5-12

Granite: GRN-MD Sandstone: SND-MD

### **E. Spider Mountain**

Model: UP502 Height: 6' Ages: 5-12 Includes: Medium Granite Boulder, Log Post, and Spider Web Net

### F. Stepping Turtles

Model: 5ST Space Required: 13' x 10' Ages: 2-5, 5-12 Includes: 5 Steps

### G. Half Log Beam

4': 4HL 6': 6HL Ages: 2-5, 5-12

#### **H. Tree Slices**

Model: 5TSL Space Required: 13' 9" x 21' 7" Ages: 2-5, 5-12 Includes: 2 Small and 3 Large Steps


















### Natural Elements & Balance Nature-Inspired Play & Balance





**Tree Stumps** Ages: 2-5, 5-12 With Moss:

20": TFR0646XX 20": TFR0650XX 28": TFR0647XX 28": TFR0651XX 36": TFR0648XX 36": TFR0652XX



**Log Tunnel** 4': 4LT (shown) 6': 6LT Ages: 2-5, 5-12



**Stepping Boulders** Model: UP501 Space Required: 13' 11" x 20' Ages: 5-12 Includes: 2 Small and 1 Large Boulder



**Rubber Mushrooms** Top Diameter: 18" Ages: 2-5, 5-12

11.5" Height: MS-02XX

15.5" Height: MS-03XX 19.5" Height: MS-04XX

### **NEW!** Play Spheres Size Item Number TFR0704XX 20" TFR0706XX 28" TFR0708XX TFR0705XX TFR0707XX 28" TFR0709XX

### **Balance Beam**

Ages: 2-5 (>12" Install Height), 5-12 (>16" Install Height)

	Style	Length	Use Zone	Item Number
-	Zig-Zag	9.75′	15′ x 22′	90021016XX
	Straight	6′	13′ x 18′	90021006XX
	Straight	8′	13′ x 20′	90021008XX



### **Lily Pad Walk**

Ages: 2-5, 5-12

	Number of Pads	Use Zone	Item Number
	1	N/A	TFR14881XX
ř.	3	15' x 12'	90021200XX
	5	15′ x 18′	90021100XX

Playgrounds | 866.699.4339

### **Music Play** Musical Instruments



Calypso Model: CPSO-#-IG-SRP Green (G) or Gray (S) Posts



Mushroom Model: MUSH-#-IG-SRP Available in three sizes



**Flower** Model: FWR-#-IG-SRP Each flower sold separately Toddler Size Also Available



Model: BFLY-#-IG-SRP Each butterfly sold separately Toddler Size Also Available



Model: TREE-IG-SRP



**Imbarimba** Model: IMBA-IG-REC-SRP Includes: In-Ground Mount Kit, Recycled Post



**Tuned Drums** Model: TD-IG-N-SRP Includes: In-Ground Mount Kit



**Duet** Model: DUET-IG-REC-SRP Includes: In-Ground Mount Kit, Recycled Post



Harp Model: HRP-IG-SRP Includes: In-Ground/Surface Mount Kit



**Manta Ray** Model: MRAY-IG-SRP Includes: Surface/In-Ground Mounting



Rhythm Model: RHYT-IG-REC-SRP Includes: In-Ground Mount Kit, Recycled Post



**Contrabass Chimes** Model: CCH-IG-SRP Includes: In-Ground Mount



Swirl Model: SWRL-IG-REC-SRP Includes: In-Ground Mount Kit, Recycled Post

### **Music Play** Musical Instruments



Other post and mounting options are available for modern instruments. Ask your representative for more information.



**Piper** Model: PIPR-IG-REC-SRP Includes: In-Ground Mount Kit, Recycled Post



Pegasus Model: PEG-IG-REC-SRP Includes: In-Ground Mount Kit, Recycled Post



Melody Model: MELD-IG-REC-SRP Includes: In-Ground Mount Kit, Recycled Post



Aria Model: ARIA-IG-REC-SRP Includes: In-Ground Mount Kit, Recycled Post



Model: MERY-IG-REC-SRP Includes: In-Ground Mount Kit, Recycled Post



Model: GRIF-IG-REC-SRP Includes: In-Ground Mount Kit, Recycled Post



Pagoda Bells Model: PBEL-IG-REC-SRP Includes: In-Ground Mount Kit, Recycled Post



Serenade Model: SRND-SM-STL-SRP Includes: Surface Mount Kit, Steel Post **Song Sheets** 

Model: SRND-SHEET-PKG-1-SRP



**Lily Pad Cymbals** Model: LPAD-G-IG-REC-SRP Includes: In-Ground Mount Kit, Recycled Post, Green Lily Pads



**Lady Bug Drum** Model: 77149



Glockenspiel Model: 77131-IG Includes: In-Ground Mount Extra mallets (77003) also available



**Single Post Bongos** Model: 77136-IG Includes: In-Ground Mount

PLAY COMP

This section of play components features all the parts and pieces that make up one of our steel playground structures. Pick and choose your structure must haves.

**96** Climbers

Motion, Bridges, & Connectors

**102** Active

**103** Overhead Events

**104** Slides

**106** Activity Panels

110 Decks

111 Stairs & Ramps

112 Roofs & Modular Shades



Ages: 5-12

### **Components** Climbers









**Delta Mountain Climber** 3' to 6' Decks Ages: 2-5, 5-12



**Tetra Double Climber** 3' to 6' Decks Ages: 2-5, 5-12



**NEW!** Tetra Twist Climber 3' to 8' Decks 2' to 8' Decks Ages: 2-5, 5-12



**Vertical Ladder** 2' to 8' Decks Ages: 2-5, 5-12



**Sliding Pole** 2' to 6' Decks Ages: 5-12

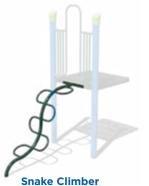




**Half Moon Climber** 4' and 6' Decks Only Ages: 5-12



**Quick Climber** 2' to 8' Decks Ages: 2-5, 5-12

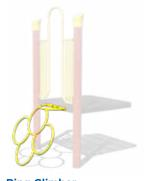


4' to 5' Decks Ages: 5-12

180° Loop Climber

5' Decks Only

Ages: 5-12



**Ring Climber** 3' Decks Only Ages: 2-5, 5-12

**Deep Rung Arch** 

3' to 6' Decks

Ages: 2-5, 5-12

**Disk Climber** 

Ages: 2-5, 5-12

Deck Must Be Even or

Higher Than Top Disk



**Coil Climber** 3' to 8' Decks Ages: 2-5, 5-12



4', 6', 8' Decks Ages: 2-5, 5-12



3' to 8' Decks

Ages: 5-12

**Tire Climber** 2', 3', and 5' Decks Only Ages: 2-5, 5-12





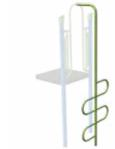
**Stepping Stone Climber** Deck Must Be Even or Higher Than Top Disk Ages: 2-5, 5-12



**Lily Pad Climber** 

Ages: 2-5, 5-12

**Man Hole Climber Pent Climber** 2' to 8' Decks 3' and 5' Decks Only Ages: 5-12 Ages: 2-5, 5-12



**Loop Climber** 

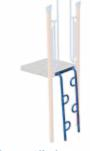
Ages: 2-5, 5-12

3' and 4' Decks Only

**Tree Climber** 2' to 8' Decks Ages: 2-5, 5-12



**Zany Climber** 5' to 8' Decks Ages: 5-12



**Zipper Climber** 3' to 8' Decks Ages: 2-5, 5-12



**Mountain Climber** 3' and 5' Decks Only Ages: 5-12

• Seating for 6 plus one mobility device

 Mobility device turning space is ADA compliant per 304.3.1 Circular Space

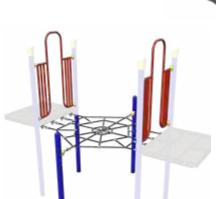
• Attaches to a play structure hexagon deck

• Deck height range is 18" to 24"

• Canoe design with custom options available

• Choose your own colors







Ages: 5-12

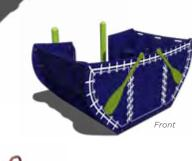


**Cargo Net Bridge** 

Ages: 5-12

### Inclusive design

• Glides back and forth





### **Hex Net Bridge**

**Vertical Spider Net Bridge** 

Netting Only Available in Black

Ages: 5-12

Decks: Up to 4'

**Circular Net Bridge** 

Decks: Equal Height Up to 4'

Netting Only Available in Black

Ages: 5-12

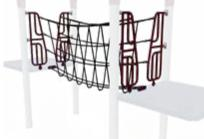
Length: 8'

Decks: Equal Height Up to 4' Length: 8' Optional Elevation Change: 1', 2', and 3' Netting Only Available in Black



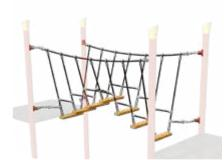
Decks: Equal Height Up to 4' Length: 8'

Optional Elevation Change: 1', 2', and 3' Netting Only Available in Black



### **V-Net Bridge**

Ages: 5-12 Decks: Equal Height Up to 4' Length: 8' Netting Only Available in Black



### **Catwalk Net Bridge**

Ages: 5-12 Decks: Equal Height Up to 4' Length: 8' Netting Only Available in Black

## **Components** Motion, Bridges & Connectors



**Bubble Wall** 

Up to 4' Decks Ages: 2-5, 5-12

Panel Ladder

Ages: 2-5, 5-12


16", 18" & 2' to 4' Decks

**Rock Wall** 

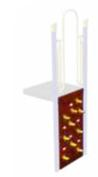
2' to 8' Decks

Ages: 2-5, 5-12

**Bedrock Climber** 3' and 4' Decks Only



**Education Climber** 4' and 5' Decks Only Ages: 2-5, 5-12



**Concentration Climber** 2' to 8' Decks Ages: 2-5, 5-12



**Chain Link Climber** 4' and 5' Decks Only Ages: 2-5, 5-12



2' to 5' Decks Ages: 2-5, 5-12




**Net Climber** 

4' to 8' Decks

Ages: 2-5, 5-12

**Hex Net Climber** 4' to 6' Decks Ages: 2-5, 5-12



**Single Strand Net** Ages: 5-12 Post to Post Connection Netting Only Available in Black



**Components** Climbers






**NEW!** Funnel Bridge with Mesh Barriers Decks: 2' to 8' Heights



**NEW!** Funnel Bridge with HDPE Barriers Ages: 2-12

Decks: 2' to 8' Heights Length: 8'

Length: 8'



**NEW!** Spiral Tetra Deck-to-Deck

Ages: 5-12 Decks: 1' to 4' Heights Length: 8'



**Lily Pad Bridge** 

Ages: 5-12 Decks: 1' to 4' Heights Length: 8'



**Squiggle Walk Bridge** 

Ages: 5-12 Decks: 1' to 2 ½' Heights Length: 8'




**Mountain Climber** 

Ages: 5-12 Decks: Unequal Height (2' Elevation) Length: 8'



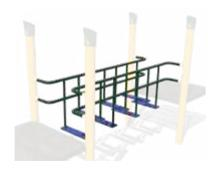
Lily Pad Weave

Ages: 5-12 Decks: 2' to 3' Heights Length: 8'



**Inclined 2' Bubble Tunnel** 

Ages: 2-12 Decks: Unequal Height Length: 4'



**Challenge Bridge** 

Ages: 5-12 Decks: 2' to 2 ½' Heights Length: 8'



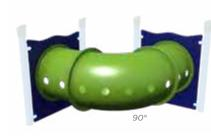
90° Bridge

Ages: 2-12 Decks: 2' to 8' Heights



**Suspension Bridge** 

Ages: 2-12 Decks: 2' to 8' Heights Length: 8'



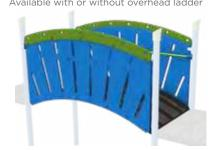
**Curved Crawl Tunnel** 

60°, 90°, and 180° Curve Degrees Ages: 2-5, 5-12 Available for 5" Posts with 48" Decks or 3.5" Posts with 46.5" Decks




**Arch Bridge with Pipe Rails** 

Ages: 2-12 Decks: 2' to 8' Heights Length: 8' Available with or without overhead ladder



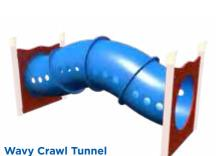
**Arch Bridge** 

Ages: 2-12 Decks: 2' to 8' Heights Length: 8'



**Straight Crawl Tunnel** 

4', 6', and 8' Lengths Ages: 2-5, 5-12 Available for 5" Posts with 48" Decks or 3.5" Posts with 46.5" Decks



Ages: 2-5, 5-12 Lenath: 8' Available for 5" Posts with 48" Decks or 3.5" Posts with 46.5" Decks



### **Chain Link Climber**

With Ladder

Ages: 5-12 Decks: Unequal Height (36" and 48") Length: 11'



**Arch Bridge Transition** 

Ages: 2-12 Decks: Unequal Height (1' Elevation) Length: 4'



### **Inclined Crawl Tunnel**

12" and 24" Incline Ages: 2-5, 5-12 Decks: Unequal Height Available for 5" Posts with 48" Decks or 3.5" Posts with 46.5" Decks



### **Zig-Zag Crawl Tunnel**

Left or Right Zig-Zag Ages: 2-5, 5-12

Decks: Equal Height Offset by 24" Available for 5" Posts with 48" Decks or 3.5" Posts with 46.5" Decks

### **Components** Active Components







Ages: 5-12



**Snake Walk** Length: 8'



Tri-Rung Ladder

Ages: 5-12

Arched, Inverted Arched, Curved

100000

Inverted Arched

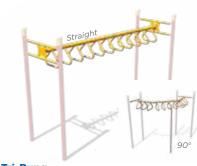
Inverted Arched

**Trapeze Ring** Arched, Inverted Arched, Curved Ages: 5-12

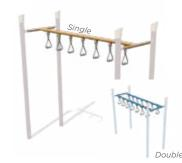


**Curved Corner Trapeze Ring** Ages: 5-12

### **Components** Overhead Events



Tri-Rung Straight, Zig-Zag, Wavy, 90°, Arched 8' or 12' (Straight Only) Length Ages: 5-12




Single & Double Trapeze Ring Straight and 90° (Single Only) 8' Length Ages: 5-12



12' Length Ages: 5-12

Rung

Ages: 5-12



Single & Double Parallel Bar 8' Length Ages: 5-12



**Loop Rung** Straight, 90° 8' Length Ages: 5-12



270° Circle Ring Ages: 5-12



**Wavy Deep Rung** 8' Length Ages: 5-12



360° Orbital 8' Length Ages: 5-12



3-Wheel Swinger 8' Length Ages: 5-12



8' Length Ages: 5-12

**Over Under** 

### **Components** Slides















5' Deck Height Ages: 2-12



**Spiral Chute Slide** 8' Deck Height Ages: 5-12



6' to 8' Deck Heights Left and Right Configurations Ages: 5-12



**Double Entry Chute Slide** 4' to 8' Deck Heights Multiple Configurations Available Ages: 2-5, 5-12



90° Turn Tube Slide 2' to 8' Deck Heights Left and Right Configurations Ages: 2-5, 5-12 Available for 5" Posts with 48" Decks or 3.5" Posts with 46.5" Decks



**Over and Under Chute Slide** 8' Deck Height Multiple Configurations Available



Zig-Zag Tube Slide 4' to 8' Deck Heights

Left and Right Configurations Ages: 2-5, 5-12 Available for 5" Posts with 48" Decks or 3.5" Posts with 46.5" Decks



2' to 8' Deck Heights Ages: 2-5, 5-12



**Spiral Tube Slide** 

6' to 8' Deck Heights Ages: 5-12 Available for 5" Posts with 48" Decks or 3.5" Posts with 46.5" Decks











**Half Maze Panel** Ages: 2-12 Ground-Level Only



**Half Gear Panel** Ages: 2-12 Ground-Level Only



**Gear Panel** Ages: 2-12



Ages: 2-5 Ground-Level Recommended



**Monkey Panel** Ages: 2-12



**Snake Panel** Ages: 2-12




**Toucan Panel** Ages: 2-12



**Butterfly Panel** Ages: 2-12



**Starburst Panel** Ages: 2-12




**Puppet Panel** Ages: 2-12 Ground-Level Recommended



**Frog Crawl Through Panel** Ages: 2-12 Ground-Level Only



**Crawl Through Panel** Ages: 2-12 Ground-Level Only




**Ball Toss Panel** Ages: 2-12 Ground-Level Only



**Window with Seat Panel** Ground-Level Recommended



**Store Front Panel** Ages: 2-12 Ground-Level Only



**Window Panel** Ages: 2-5 Ground-Level Recommended



**Slotted Panel** Ages: 2-12

**Solar System Panel** 


Ages: 2-12



**Animal Maze Finger Panel** 

Ages: 5-12


**Geo Panel** Ages: 2-5



**Alpha Panel** Ages: 2-5



Ages: 5-12



**GEORGIA** 

Ages: 2-12




**State Panel** Available for All States




English to Spanish Panel Back Ages: 2-12

Components

### **Components** Activity Panels & Barriers











**United States Map Panel** Ages: 2-12



**Clock/Sign Language Panel** Ages: 2-12



Fire Truck Engine Panel Back Jump Panel Ages: 2-12



Ages: 5-12



Wonders of The World Finger Maze Panel Ages: 5-12



Alien Maze Panel Ages: 2-5



**Piano Panel** Ages: 2-12



**Bubble Panel** Ages: 2-12



**Counting Panel** Ages: 2-12



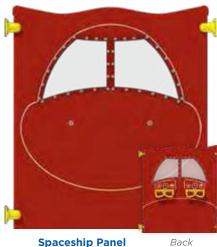
**Nature Panel** Ages: 2-12



**Driving Panel** Ages: 2-12



**Pipe Wall** Ages: 2-12 With or Without Wheel



**Spaceship Panel** Ages: 2-12



**Custom Panels** Your design on a panel!



**Pirate Hide & Seek** 

Ages: 2-12 5 Panel Set



**Din-O-Find Hide & Seek** Ages: 2-12

4 Panel Set

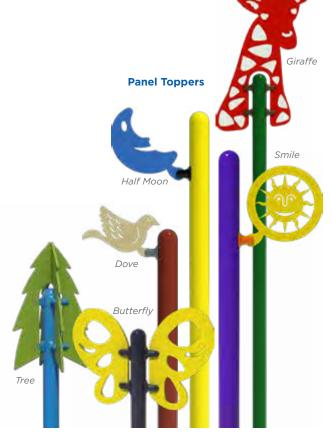



**Transportation Hide & Seek** Ages: 2-12

5 Panel Set



**Monster Hide & Seek** Ages: 2-12






**Diagonal Deck** Available for 3.5" and 5" posts




**Half Hex Deck** Available for 3.5" and 5" posts




Sun Deck Available for 3.5" and 5" posts Not available for 46.5" openings Includes Gate or Gate and Steering Wheel




**Rectangle Deck** Available for 3.5" posts



Available for 3.5" and 5" posts



**Square Deck** Available for 3.5" and 5" posts



**Triangle Deck** Available for 3.5" and 5" posts



**Tower Deck** Available for 5" posts





12" to 16" deck heights Available with our without D-Handles



**Ground-to-Deck Stairs** Available for 3.5" and 5" posts 2', 3', 4', 5', 6', and 8' deck heights



**Deck-to-Deck ADA Transition Stair** Available for 3.5" and 5" posts 12", 16", 24", and 36" elevation change



**Deck-to-Deck Transition Stair** Available for 3.5" and 5" posts 21" and 33" incline



**ADA Ramp with Handrails** Available for 5" posts 6' or 12' length Available as single or double (pictured) width



Available for 5" posts 6' or 12' length Available as single or double (pictured) width

## **Components** Modular Shades











**Shingle Square Roof** Available for square and rectangle decks



**Ridge Square Roof** Available for square and rectangle decks

**Arched Gable Roof** 

Available for square and rectangle decks



**Shingle Gable Roof** Available for square and rectangle decks





**Ridge Gable Roof** Available for square and rectangle decks





**Rectangle Shade** Available for rectangle decks in multiple dimensions with our Glide Elbow™, fits 3.5" diameter posts only



**Hexagon Shade** Available in multiple dimensions, with 5" diameter posts and our Glide Elbow™



**Octagon Shade** Available for triangle decks forming an octagon in a 14' 4" dimension, with 5" diameter posts and our Glide Elbow™



Available for square decks in 12' x 12' with our Glide Elbow™



**Hexagon Pinwheel Shade** Available for multiple deck shapes in 12' and 16' with our Glide Elbow™, patented design



**Square Pinwheel Shade** Available for square decks in 12' and 14' with our Glide

Elbow™, patented design



**Quad Sail Shade** Available for square decks in multiple dimensions with our Glide  $\mathsf{Elbow}^{\mathsf{TM}}$ 



Available in a 7' 4" x 5' 3" dimension

Components

We make it easy to furnish your entire outdoor space with our selection of shade, shelter, site amenity, dog park, and surfacing products.

**116** Dog Park

**118** Fitness

Site Amenities & Bleachers

123 Shade & Shelter

**124** Surfacing, Timbers, & Safety Signs



### **Complete Your Space** Dog Play











**Nice Turn** Model: RECF0013XX



Step Up Model: RECF0005XX



**Through the Target** Model: RECF0006XX



**Climb and Sit** Model: RECF0002XX



Limbone, Anyone? Model: RECF0003XX



Dog Log Model: RECF0008XX



**Through the Tunnel** Model: RECF0004XX



Walk the Plank Model: RECF0015XX



**Leash Holder** Model: RECF0022XX



Model: RECF0014XX



Let's Rest Model: RECF0009XX



**High Jump** Model: RECF0011XX

Superior Playgrounds | 866.699.4339

### **Fitness**

### **Traditional Adult** Equipment

Experience a new level of fitness with our line of traditional outdoor fitness equipment. Designed for all fitness levels for ages 13 and up, it is a great addition to schools, ball fields, and business parks to support healthy habits.

#### A. Balance Beam

Model: 60019408XX

Add-On Instructional Sign Model: 60019458XX

#### B. Horizontal Ladder

Model: 60019409XX

Add-On Instructional Sign Model: 60019459XX

### C. Vertical Ladder

Model: 60019402XX

Add-On Instructional Sign Model: 60019452XX

### D. Sit-Up Bench

Model: AFT13972XX

Add-On Instructional Sign Model: 60019457XX In-Ground Kit Required: FIT14050XX

### E. Beam Jump

Model: 60019405XX

Add-On Instructional Sign Model: 60019455XX

### F. Stretching Post

Model: 60019404XX

Add-On Instructional Sign Model: 60019454XX

























### **Fitness**

### **Traditional Adult** Equipment

### A. Spring Up Bars

Model: 60019410XX

Add-On Instructional Sign Model: 60019460XX

### **B. Jump Touch Beam**

Model: 60019406XX

Add-On Instructional Sign Model: 60019456XX

### C. Pull Up and Chin Up Bar

Model: 60019403XX

Add-On Instructional Sign Model: 60019453XX

### D. Pull-Up and Dip Station

Model: AFT14031XX

Add-On Instructional Sign Model: TFR0588XX In-Ground Kit Required: FIT14050XX

### E. Parallel Bars

Model: 60019401XX

Add-On Instructional Sign Model: 60019451XX

### F. Equipment Instruction Sign


Equipment instruction signs are available for each fitness product

#### **G. 10 Station Course (Not Pictured)**

Model: 60019400XX Includes:

- Vertical Ladder
- Beam Jump
- Stretching Post
- Pull Up and Chin Up Bars
- Jump Touch Beam
- Parallel Bars
- Sit-Up Bench
- Spring Up Bars
- Horizontal Ladder
- Balance Beam
- 3 Large Instructional Signs

### Fitness Modern Adult & Active Adult Equipment





### **Hand Cycle**

Instructional sticker included

Ages: 13+

In-ground Mount

Surface Mount



### Instructional sticker included Ages: 13+

In-ground Mount Model: UP217S

**Surface Mount** Model: UP217SM



### **Energy and Strength Wheels**

Instructional sticker included Ages: 13+

In-Ground Mount Model: UP191S

Surface Mount Model: UP191SM



### **Assisted Balance Walk**

Model: UP352 Ages: 13+ Instructional sign included\*



### **Assisted Step Trainer**

Model: UP353 Ages: 13+

Instructional sign included\*



### **Assisted Step Around**

Model: UP355 Ages: 13+ Instructional sticker included



### **Assisted Functional Trainer**

Model: UP351

Instructional sign included\*



### **Skill Trainer**

\*Instructional Sign Freestanding sign post is included in this product's pricing.

Model: UP354

Ages: 13+

Instructional sticker included

### Fitness Modern Adult Equipment



### **Plyometric Box**

Ages: 13+ Instructional sign included\* Multiple heights available

Model: UP173 Model: UP172

Model: UP175 Model: UP174



### **Balance Plank Station**

Model: UP176 Ages: 13+

Instructional sign included\*



### **Balance Board Station**

Model: UP177

Ages: 13+ Instructional sign included\*



#### **Push-Up Station**

Model: UP224

Ages: 13+

Instructional sticker included



### Captain's Chair

Ages: 13+

Instructional sticker included

Surface In-Ground Model: UP167SM Model: UP167S



### **Leg Press**

Ages: 13+

Instructional sticker included Surface In-Ground

Model: UP170SM Model: UP170S



Ages: 13+

Instructional sticker included Surface

In-Ground Model: UP165SM Model: UP165S



### Accessible Lat Pull Down

Ages: 13+

Instructional sticker included

Surface In-Ground Model: UP180SM Model: UP180S



### Sit-Up/Back Extension

Instructional sticker included

Surface Mount In-Ground Mount Model: UP168SM Model: UP168S



### **Cardio Walker**

Instructional sticker included

Surface Mount In-Ground Mount Model: UP164SM Model: UP164S



### **Horizontal Chin-Up Station**

Model: UP183 Ages: 13+

Instructional sign included\*



Instructional sticker included Ages: 13+

**In-ground Mount** Model: UP215S

**Surface Mount** 

Model: UP215SM









### **Complete Your Space** Site Amenities

We offer durable and affordable benches, tables, and trash receptacles. With over 500 products in different frame styles, metal patterns, and color choices, you can easily achieve a distinctive look for your space.

### **Buddy Bench**

The Buddy Bench encourages inclusion on the playground. When a child sits down on a Buddy Bench, it is a sign that they are in need of a friend on the playground. Our Buddy Bench is available in five standard designs and utilizes three base bench styles.

#### All Smiles Buddy Bench (Pictured)

Model: B6WBPERFP-ALLSMILES Length: 6' Mounting: Portable

#### **Standard Bench**

We have a variety of standard bench options that are available in different metal planking styles and mounting options. Our standard benches are available in portable, surface, and in-ground options. These benches are a great addition to parks, playgrounds, sport fields, schools, and child cares.

### Standard Regal Bench (Pictured)

Model: B8WBRCS Length: 8' Mounting: In-Ground

#### **Uptown Amenities**

We offer over 50 modern site amenities that include tables, benches, and trash respectables. These premium amenities include stylish designs that are suitable for housing communities, city parks, and shopping complexes.

#### Zion Bench (Pictured)

Model: B6ZI Length: 6'

Mounting: Portable/Surface Mount

We offer a full line of all-aluminum bleachers that are suitable for both indoor and outdoor use. Have something in mind? Ask your representative for our complete catalog.

### **WE HAVE MORE** designs online

visit srpsiteamenities.com









### **Complete Your Space** Shade & Shelter

Our fabric shade and all-steel structures come in a variety of sizes and styles. Our fabric structures are available with or without our unique Glide Elbow™ fabric release mechanism.

### **Playground Shade**

We have over 30 rectangle and square shades specifically designed for your play structure (and hundreds more available for other uses, too!). These designs are available in a variety of colors to match any play environment and are a great economical choice. To keep children safe, follow these guidelines when choosing a shade for your

- 6' min. clearance from shade columns to play structure
- 7' min. clearance from play surface to shade fabric
- 3' min. clearance from top of play structure to shade fabric

#### **Bleacher Shade**

We have a variety of shade options suitable for shading the bleacher unit at your sports field. Additionally, these design make for perfect car parking shades.

#### Multi-Dome Hip

Surface or In-Ground Mount 8', 10', or 12' Height With or Without Glide Elbow™

#### **Table Shade**

Our umbrella shades are ideal for shading picnic areas, benches, and small play areas, such as a music area. Umbrellas are a simple shade solution but they make great visual impact.

#### Single Post Umbrella Shade

Square, Hexagon, and Octagon Shapes Surface or In-Ground Mount 8', 10', or 12' Height With or Without Glide Elbow™

#### **Picnic Shelter**

We offer a full line of all-steel shelters that are suitable for picnic areas, bench seating, outdoor performance space, and even bleachers. Have something in mind? Ask your representative for our complete catalog.

WE HAVE MANY MORE styles to choose from!

visit srpshelter.com and srpshade.com

## WHICH SURFACING IS RIGHT FOR your rile!

Since safety is our first concern, we recommend only the surface materials below which have proven track records.

### **Poured in Place (PIP)**

Design	Initial	Maintenance	Easily	Expected
Variety	Investment	Required	Accessible?	Longevity
••••	••••	••••	••••	••••

**Bonus? You can add graphics!** 

### **Bonded Rubber Mulch**

Design	Initial	Maintenance	Easily	Expected
Variety	Investment	Required	Accessible?	Longevity
••••	••••	••••	••••	••••

### **Rubber Tiles**

Design	Initial	Maintenance	Easily	Expected
Variety	Investment	Required	Accessible?	Longevity
••••	••••	••••	••••	••••

### **Synthetic Turf**

Design	Initial	Maintenance	Easily	Expected
Variety	Investment	Required	Accessible?	Longevity
••••	••••	••••	••••	••••

### **Loose Fill Rubber Mulch**


Design	Initial	Maintenance	Easily	Expected
Variety	Investment	Required	Accessible?	Longevity
••••	••••	••••	••••	••••

### **Engineered Wood Fiber**

Design	Initial	Maintenance	Easily	Expected
Variety	Investment	Required	Accessible?	Longevit
••••	••••	••••	••••	••••













### **Complete Your Space Surfacing**

### The Surfacing Low Down

### **Poured Rubber Options**

#### Poured In Place (PIP)

- Two-layer system
- High wear resistance
- Great for high-traffic use
- Lower maintenance
- Great accessibility
- Add graphics
- Mix colors

### **Unitary Options**

#### **Bonded Rubber**

- Recycled shredded rubber
- Great accessibility
- Medium wear resistance
- Many color options

#### Tiles

- Easy to repair
- Highly accessible
- High wear resistance
- Lower maintenance
- Many color options

### Turf

- Looks like natural grass
- Impact layer and wear layer
- Medium wear resistance
- Low maintenance

### **Loose Fill Options**

### **Rubber Mulch**

- Shredded rubber
- High wear resistance
- High impact attenuation rating
- Mold, animal, and insect resistant
- 100% recycled

### **Engineered Wood Fiber**

- Economical initial cost
- Specifically for playgrounds
- Requires regular maintenance
- Use of wear mats under swing bays recommended to maintain proper depths

### Surfacing Accessories

### 12" Landscape Timber



#### Steel Playground Kit

These kit options include one timber and necessary stake(s). The 4' and 6' kit options include one and two stakes, respectively.

Length	Item Number
4'	90022004XX
6'	90022006XX
Border Cap	BMP-0002XX

#### **Recycled Playground**

Length	Item Number
4′	LT-4
6′	LT-6
Border Cap	BMP-0002XX
Timber Stake	LTH

### 4' x 8" Landscape Timber



### Steel Playground Kit

Model: TFR0634XX

Includes timber and timber stake

### **Recycled Playground**

Timber Model: LT-4-8 Stake Model: LTH Each piece sold separately

### **ADA Accessible Ramp System**

Our roto-molded plastic ADA ramp systems allow for easier transitions into your timber-bordered play environment. Designed for timbers that are 12" high.



#### Steel Playground

System Item Number Dimensions Also Includes TFR0592XX 120" x 43" 9 Stakes, 2 End Caps TFR0591XX 60" x 43" 6 Stakes, 2 End Caps

### **Recycled Playground**

	Item Number		Also includes
Full	TCF0078XX	120" x 43"	9 Stakes, 2 End Caps
	TCF0077XX	60" x 43"	6 Stakes, 2 End Caps

### **Age Safety Signs**

23 ½" x 15 ½" 2-5: TFR19771XX 2-12: TFR19772XX 5-12: TFR19773XX







## **Recycled**Play Structures

## early childhood play

Our recycled playgrounds are made from reclaimed post-consumer plastic products like milk jugs. What's more, our recycled line has a major focus on early childhood development with play themes around dramatic play, nature play, art play, and more!

**28** Ages 5-12 Years

**132** Ages 2-12 Years

**136** Ages 2-5 Years

**140** Physical Play

**141** Dramatic Play

143 Outdoor Classroom





	Want to see an overhead view?
ı	See page 144.

MODEL	AGES	CAPACITY	SIZE	USE ZONE	FALL HEIGHT	EST. TIMBER COUNT	ADA
GFP-20446	5-12	35-40	29' x 23'	41′ x 35′	7′	34	Yes
GFP-30000	5-12	40-45	38' x 21'	50′ x 33′	7′	41	Yes



**GFP-20685 Age Group:** 5-12 Years **Use Zone:** 37' x 31'

Available Without Shade GFP-20685-1





Want to see an overhead view?
See page 144.

MODEL	AGES	CAPACITY	SIZE	USE ZONE	FALL HEIGHT	EST. TIMBER COUNT	ADA
GFP-30069	5-12	70-75	42' x 21'	54′ x 33′	7'	34	Yes
GFP-20685	5-12	25-30	20' x 19'	37' x 31'	7′	31	Yes





Want to see an overhead view?
See page 144.

MODEL	AGES	CAPACITY	SIZE	USE ZONE	FALL HEIGHT	EST. TIMBER COUNT	ADA
GFP-30103	5-12	45-50	32' x 27'	44' x 39'	7′	40	Yes
GFP-20128-4	5-12	50-55	31' x 21'	43' x 33'	7′	34	Yes





?	an ew? 4.
---	-----------------

MODEL	AGES	CAPACITY	SIZE	USE ZONE	FALL HEIGHT	EST. TIMBER COUNT	ADA	
GFP-20178	5-12	30-35	39' x 31'	51′ x 43′	7′	40	Yes	
GFP-20229	5-12	35-40	28' x 21'	40' x 33'	7′	31	Yes	

## 2-12 Years

**GFP-10044 Age Group:** 2-12 Years **Use Zone:** 29' x 27'





**GFP-10020-2 Age Group:** 2-12 Years **Use Zone:** 39' x 33'





Want to see an overhead view?
See page 144.

MODEL	AGES	CAPACITY	SIZE	USE ZONE	FALL HEIGHT	EST. TIMBER COUNT	ADA
GFP-10044	2-12	25-30	17' x 15'	29' x 27'	4′	24	Yes
GFP-10020-2	2-12	35-40	27' x 21'	39' x 33'	6′	31	Yes

**GFP-10013 Age Group:** 2-12 Years **Use Zone:** 34' x 31'

Available Without Shade GFP-10013-1











Want to see an overhead view?
See page 144.

MODEL	AGES	CAPACITY	SIZE	USE ZONE	FALL HEIGHT	EST. TIMBER COUNT	ADA
GFP-10013	2-12	25-30	20' x 19'	34' x 31'	6′	27	Yes
GFP-20427	2-12	25-30	21' x 19'	33' x 31'	5′	26	Yes





GFP-30082 Age Group: 2-12 Years **Use Zone:** 41′ × 33′





Want to see an overhead view?
See page 144.

MODEL	AGES	CAPACITY	SIZE	USE ZONE	FALL HEIGHT	EST. TIMBER COUNT	ADA
GFP-20182	2-12	45-50	24' x 23'	36′ x 35′	5′	30	Yes
GFP-30082	2-12	25-30	29' x 21'	41' x 33'	6′	32	Yes





Want to see an
overhead view?
See page 144.

MODEL	AGES	CAPACITY	SIZE	USE ZONE	FALL HEIGHT	EST. TIMBER COUNT	ADA
GFP-20449-2	2-12	50-55	28' x 28'	40' x 40'	6′	34	Yes
GFP-20185	2-12	20-25	23' x 24'	35′ x 36′	5′	30	Yes





Want to see an overhead view?
See page 144.

MODEL	AGES	CAPACITY	SIZE	USE ZONE	FALL HEIGHT	EST. TIMBER COUNT	ADA
GFP-20436	2-5	35-40	21' x 17'	33' x 29'	4′	25	Yes
GFP-20426-2	2-5	20-25	23' x 14'	35' x 26'	3'	26	Yes



### GFP-20595

Age Group: 2-5 Years Use Zone: 34' x 31'

Available Without Shade GFP-20595-1





Want to see an overhead view?
See page 144.

MODEL	AGES	CAPACITY	SIZE	USE ZONE	FALL HEIGHT	EST. TIMBER COUNT	ADA
GFP-20125-2	2-5	15-20	12' x 15'	24' x 27'	3'	21	Yes
GFP-20595	2-5	40-45	22' x 19'	34' x 31'	4'	27	Yes

## 2-5 Years

### GFP-30084

Age Group: 2-5 Years Use Zone: 42' x 31'

Available Without Shade GFP-30084-1





**GFP-10069 Age Group:** 2-5 Years **Use Zone:** 34' x 33'





Want to see an overhead view?
See page 144.

MODEL	AGES	CAPACITY	SIZE	USE ZONE	FALL HEIGHT	EST. TIMBER COUNT	ADA
GFP-30084	2-5	50-55	30' x 19'	42' x 31'	6′	34	Yes
GFP-10069	2-5	25-30	22' x 21'	34' x 33'	5′	28	Yes

**GFP-20695 Age Group:** 2-5 Years **Use Zone:** 38' x 27'

Available Without Shade GFP-20695-1









Want to see an
overhead view?
See page 144.

MODEL	AGES	CAPACITY	SIZE	USE ZONE	FALL HEIGHT	EST. TIMBER COUNT	ADA	
GFP-20695	2-5	15-20	26' x 15'	38′ x 27′	3'	29	Yes	
GFP-30083	2-5	45-50	32' x 20'	44' x 32'	4′	34	Yes	

### **Physical Play** Infant Corner Boxes and Toddler Activities





### **Portable Play Tunnel**

Ages: 6-23 Months 30" Long Model: 49351

42" Long Model: 49352



### **Movement & Texture Corner Box**

Model: INF00038XX Dimensions: 3½' x 10½" Ages: 6-23 Months



### **Literacy Cube**

Model: 13322 Dimensions: 3' x 3' Ages: 6-23 Months



Model: INF00039XX Dimensions: 3½' x 10½" Ages: 6-23 Months



#### **Mushroom Tunnel**

Model: 49212FT Dimensions: 4 1/2" x 2 1/8" x 2' Ages: 6-23 Months, 2-5 Years



### **Counting Shapes Corner Box**



### **Sights & Sounds Corner Box**

Model: INF00037XX Dimensions: 3½' x 10½" Ages: 6-23 Months

### **Dramatic Play** Playhouses







### **R-Town™ Cottage**

Model: 47508 Dimensions: 4' x 6' x 8 1/2" Ages: 2-5



### R-Town™ Church

Model: 47510 Dimensions: 4' x 6' x 8 1/2" Ages: 2-5



### **R-Town™ School House**

Model: 47504 Dimensions: 4' x 6' x 8 1/2" Ages: 2-5



#### **Beach House**

Model: DRM00063XX Dimensions: 81/4' x 6' x 7' Ages: 2-5



### **Pioneer Playhouse**

Model: 47103TT Dimensions: 5' x 5' Ages: 2-5



#### Cottage

Model: TFR0560XX Dimensions: 31/4' x 61/4' x 43/4' Ages: 2-5









**Post Office Stand** Model: DRM00048XX Dimensions: 33/4' x 4" x 61/2' Ages: 2-5, 5-12



**Train Station** Model: RECF0050XX Dimensions: 81/4' x 6' x 7' Ages: 2-5, 5-12



Café Model: DRM00054XX Dimensions: 33/4' x 73/4" x Approx. 8' Ages: 2-5, 5-12



Play Village Model: 49209FT Ages: 2-5, 5-12 Includes: Gas Station, Cafe



Model: 49227 Ages: 2-5, 5-12 Includes: Gas Station, Ball Panel, Cafe



Play Village Deluxe Model: 49130FT Ages: 2-5, 5-12 Includes: Gas Station, Cafe, Store, Telephone Booth, Farmer's Market



**Trellis** 4' x 4' x 7': 49021 5' x 4' x 7': 49022



**Science Center** Model: PLH10023XX Ages: 2-12



**Full Pizza Garden** Model: 49387 Diameter: 49" Ages: 2-12 Half Pizza Garden Also Available




**Growing Box** Model: 49361 Dimensions: 47" x 44" Ages: 2-12



**Basic Weather Station** Ages 2-5 Model: 49026 Ages 5-12 Model: 49024 With Deck Options Also Available



**Climbing Vine Planter** 3' Planter: 49662-3 5' Planter: 49662-5 Ages: 2-12



**Investigate & Discover Table** Model: 49072D Dimensions: 21/2' x 2' x 24" Ages: 2-5



**Fun Table** Model: 90000006XX Ages: 2-5

# **Play Structure Overhead Views Themed**

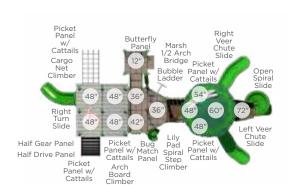
#### SRPFX-50290-XX



# SRPFX-50108-XX

Page 25

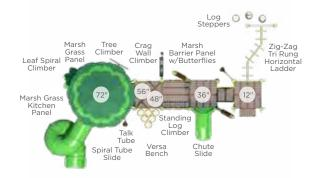




#### SRPFX-50043-XX

Page 25






#### SRPFX-50325-XX

Page 26

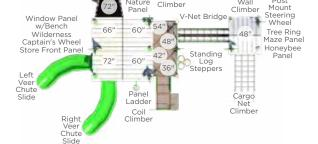




# **Play Structure Overhead Views Themed**

#### SRPFX-50218-XX





#### SRPFX-50302-XX





#### SRPFX-50183-XX

Page 27





Trout Panel

18" Panel Ladder Circula

Left Curve Net
Chute Slide Bridge

#### SRPFX-50308-XX

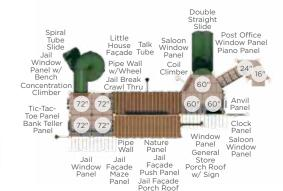




### **Play Structure Overhead Views Themed**

#### SRPFX-50074-XX





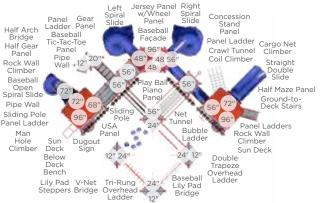
#### SRPFX-50305-XX





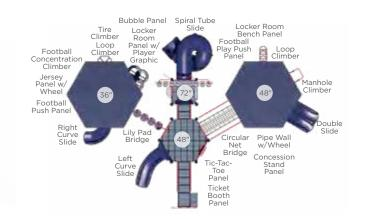
### SRPFX-50222-XX





#### SRPFX-50240-XX





### **Play Structure Overhead Views Themed**

#### SRPFX-50234-XX





#### RFX-30076-B-XX





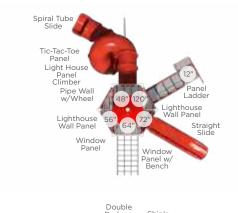
#### RFX-30076-A-XX

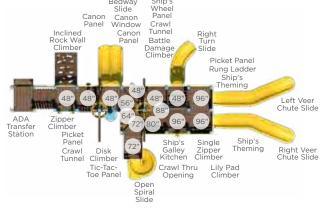


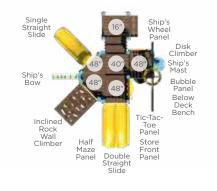


#### RFX-20025-XX





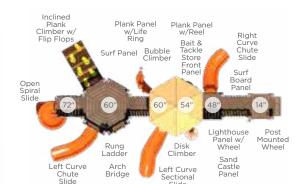




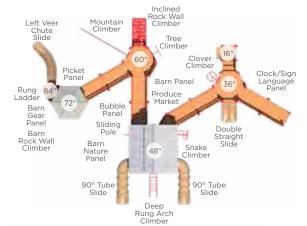


# **Play Structure Overhead Views Themed**

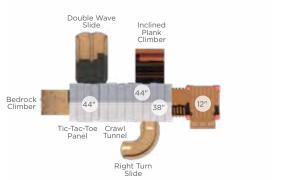
# RFX-30037-XX Page 33



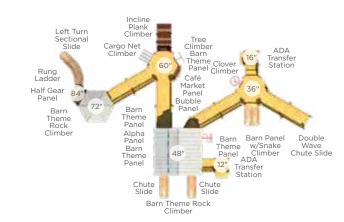




RFX-30038-XX Page 34







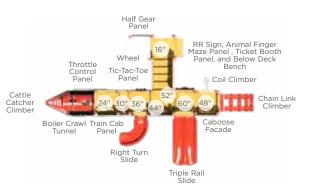
# **Play Structure Overhead Views Themed**



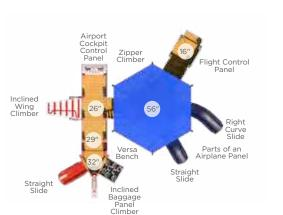








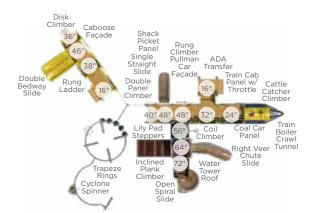




# Play Structure Overhead Views Themed & Steel

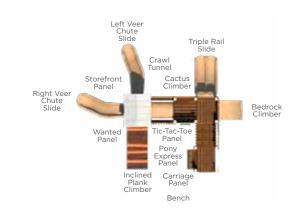
#### RFX-30029-XX





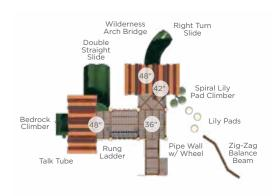
#### RFX-30099-XX





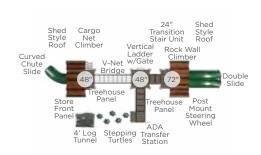
#### SRPFX-50203-XX





#### PS5-71464

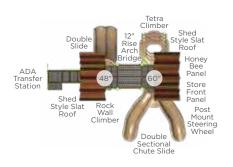




# **Play Structure Overhead Views Steel**

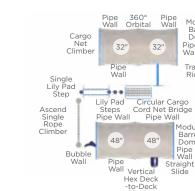
#### PS5-71477





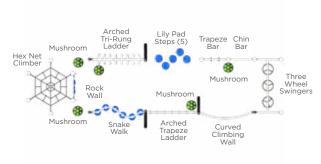
#### PS5-71361





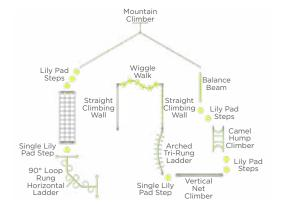
#### PS5-71365





#### PS5-71363

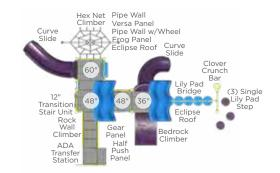




# **Play Structure Overhead Views Steel**


#### PS3-70058





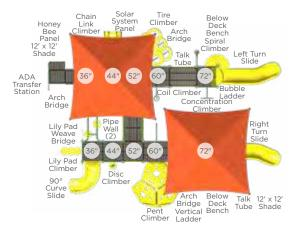
#### PS3-70845-1



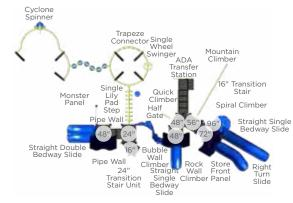


#### PS3-70836









# **Play Structure Overhead Views Steel**

#### PS3-33726-1

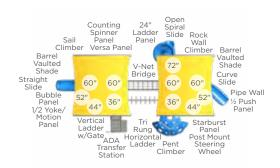




#### PS3-71407

Page 47

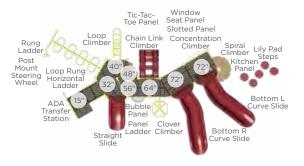




#### PS3-31596

Page 47





#### PS3-70971

Page 48





# **Play Structure Overhead Views Steel**

#### PS5-71482



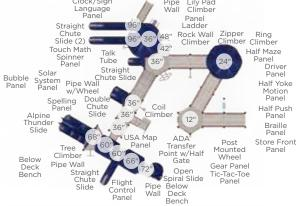


#### PS3-71488






#### PS5-70150 Page 49



#### PS3-70570

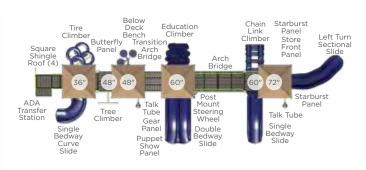




# **Play Structure Overhead Views Steel**

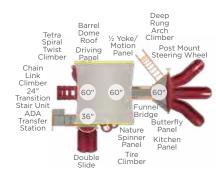
#### PS3-33461-2

Page 50




#### PS3-71449

Page 51

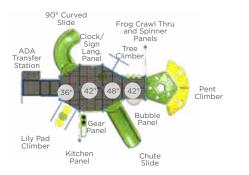


#### PS3-71462

Page 51



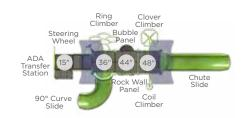
#### PS3-31908



# **Play Structure Overhead Views Steel**

#### PS3-31723





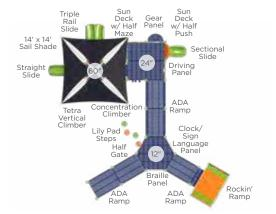
#### PS3-71459






#### PS5-71105





#### PS3-33794





# **Play Structure Overhead Views Steel**

#### PS3-71586





#### PS3-71043

Page 55






#### PS3-71039

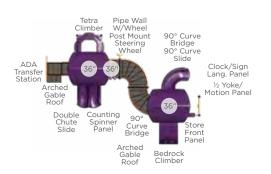
Page 55





#### PS3-71098





# **Play Structure Overhead Views Steel**

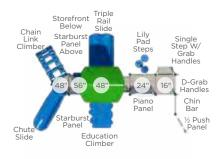
#### PS3-71401





#### PS3-31400-1






PS3-71493

Page 57





#### PS3-70693

Page 58

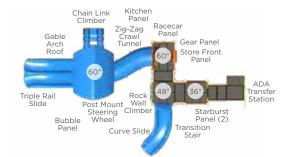




# **Play Structure Overhead Views Steel**

#### PS3-70675

Page 58



PS3-31905

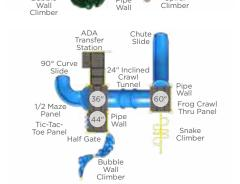


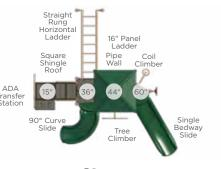


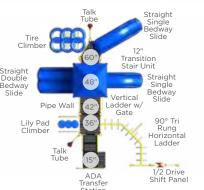
PS3-32207 Page 59







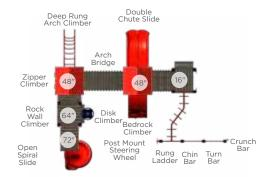




# **Play Structure Overhead Views Recycled**

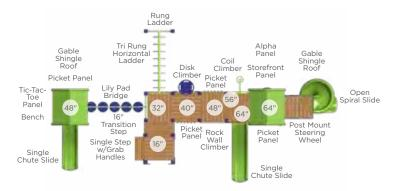
#### GFP-20446





#### GFP-30000





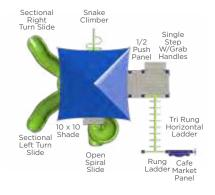
#### GFP-30069






#### GFP-20685

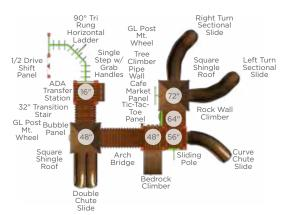




# **Play Structure Overhead Views Recycled**

#### GFP-30103

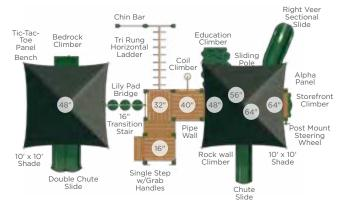




#### GFP-20128-4

Page 130

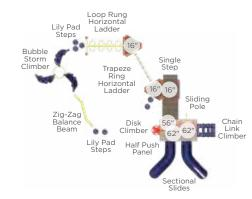




#### GFP-20178

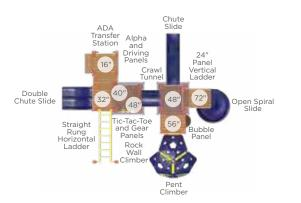
Page 131





#### GFP-20229





# **Play Structure Overhead Views Recycled**

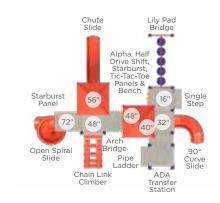
#### GFP-10044





#### GFP-10020-2

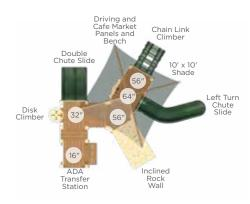




Double Chute Slide

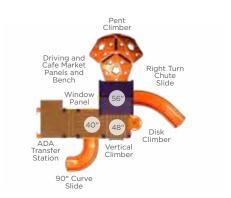
#### GFP-10013





# GFP-20427





# **Play Structure Overhead Views Recycled**

### GFP-20182





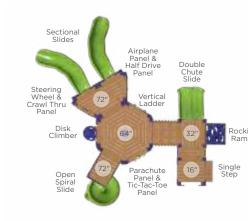
#### GFP-30082





### GFP-20449-2





#### GFP-20185

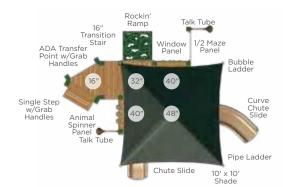




# **Play Structure Overhead Views Recycled**

#### GFP-20436

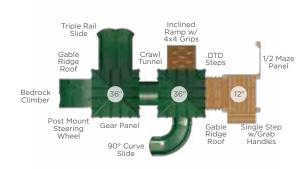




#### GFP-20426-2

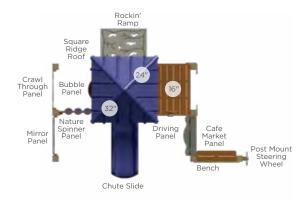
Page 136





# **GFP-20125-2** Page 137

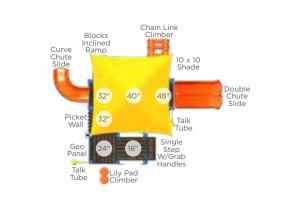




#### GFP-20595

Page 137





# **Play Structure Overhead Views** Recycled

#### GFP-30084

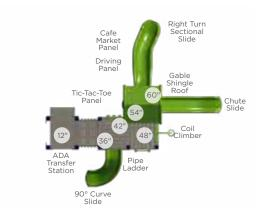




#### GFP-10069

Page 138

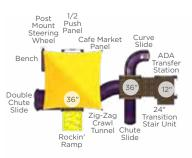




# GFP-20695

Page 139





#### GFP-30083





# We Make It easy to buy

Superior makes it easy to buy (no lengthly buying process!) by having a nationwide team of SRP Certified Partners and by having contracts with the following organizations.

#### **State-Specific Opportunities**



The NASPO ValuePoint Cooperative Purchasing Organization is available to all public agencies, institutes of higher education, political subdivisions, and, in some cases, non-profit organizations in states who have obtained a NASPO ValuePoint Participating Addendum. Currently, we have partnered with the following states under NASPO ValuePoint Master Agreement No.: 6482.

- Kansas
- Montana
- New Mexico
- New York
- North DakotaOregon
- Oklahoma
- South Carolina
- South Dakota
- Utah
- Washington
- And More!

#### **For Businesses**



A UNITED COMMUNITY BANK COMPANY

Navitas Credit Corporation is a nationwide direct lender with a focus on small and medium sized businesses. Navitas provides capital in the form of leases and loans to assist businesses in acquiring the equipment and financing they need to grow and stay competitive.

#### **For Government Entities**



BuyBoard is an online purchasing cooperative that gives its members best pricing on products, equipment, and services that they use every day. Members save time and resources because the competitive procurement process has already been completed. BuyBoard's nationwide members include those in public schools, municipalities, county government, and all types of local government agencies and non-profits.



HGACBuy is a cooperative purchasing network available to local governments, state agencies, and certain non-profit corporations nationwide. All products offered by HGACBuy have been awarded through a public competitive process. To become a member of HGACBuy and to view products like ours, visit hgacbuy.org.



GSA Advantage!® is an online cooperative purchasing program that provides access to thousands of products and services. State and local government entities can take advantage of this buying power to get you the best value and price.

#### **For Everyone**

Our Certified Partners have extensive knowledge and training in all Superior products. Find your closest representative by visiting <a href="mailto:srpplayground.com">srpplayground.com</a> and clicking "Contact a Rep."



In our effort to provide quality and safe play products for children, our products meet or exceed the standards set forth by the below organizations. Additionally, we follow our own strict in-house standards and guidelines.

IPEMA PATRICIPA

# International Play Equipment Manufacturers Association™

In the interest of playground safety, the International Play Equipment Manufacturers Association (IPEMA<sup>™</sup>) provides a third-party certification service whereby a designated independent laboratory, TÜV SÜD America Inc., (TÜV), validates an equipment manufacturer's certification of conformance to the standards below.

- ASTM F1487-11, excluding sections 7.1.1, 10 and 12.6.1: Standard Consumer Safety Performance Specification for Playground Equipment for Public Use
- CAN/CSA-Z614-14, excluding clauses 9.8, 10, and 11: Children's Playspaces and Equipment

A list of current validated products may be viewed on their website at www.ipema.org. SRP is a member of this organization.



#### **American Society for Testing and Materials**

The American Society for Testing and Materials (ASTM) is an independent and world renowned developer of

technical standards utilized in testing a multitude of products.
ASTM developed F1487 Standard Consumer Safety Performance
Specifications for Playground Equipment for Public Use. The current
standard is F1487-21, published in 2021.



#### **U.S. Consumer Product Safety Commission**

The U.S. Consumer Product Safety Commission (CPSC) presents safety guidelines through the publication of

their Public Playground Safety Handbook. This handbook promotes greater safety awareness among those who purchase, install, and maintain public playground equipment. The handbook can be viewed on the CPSC's website, cpsc.gov.



The U.S. Access Board is a federal agency that promotes equality for people with disabilities. They've developed guidelines and standards for built environments, such as playgrounds.

#### ISO 9001 and ISO 14001

ISO industry certification processes are issued by International Organization for Standardization. ISO 9001 is used to measure manufacturing standards and to certify company compliance with quality management systems covering design, development, production, installation, inspection, and testing. ISO 4001, also known as the "Green Certification," specifies the requirements of an organization having an environmental management system (EMS). SRP's steel playground line is manufactured in an ISO 9001 and ISO 14001 certified facility.

#### **PCI 4000**

Certification by the Powder Coating Institute recognizes competency and processes in place to consistently produce high-quality powder coated products. PCI certification is the result of an extensive and rigorous audit process and SRP's steel playground manufacturing facility has this certification.

#### In-House Standards

At Superior, we only use quality playground materials. Our playgrounds are proudly made in the USA and are built to last.

To ensure the safest play for your children, we offer:

- Quality control inspection on all parts and shipments
- All products must pass inspection in our IPEMA Certified In-House Testing Facility
- In-house production of most products
- All products meet or exceed CPSC, ASTM, and ADA Safety Guidelines
- On-staff CPSI certified employees
- Local field factory trained installation technicians
- Direct connect component attachment system
- Products constructed from Allied's heavy-wall galvanized steel tubing, which is protected by Allied's patented Flo-Coat® process that uses triple-coat corrosion protection (zinc, conversion coating, and clear topcoat) to provide a smooth, shiny appearance that is unmatched in strength and durability

#### **We Use Quality Playground Materials**

Learn more about the materials we use in our playgrounds by visiting <a href="mailto:srpplayground.com/playground-materials">srpplayground.com/playground-materials</a>.



grounds | 866.699.4339 srpplayground.com 167



Our warranty guarantees years of unlimited fun. View our full warranty by visiting us online at srpplayground.com/warranty.

Superior Recreational Products (SRP) warrants that its product will be free from defects in materials and workmanship as well as maintain structural integrity for the periods listed below from the date of invoice and once SRP has been paid in full. This warranty is in effect only if the product has been assembled and installed strictly in accordance with the setup instructions provided by SRP, good construction practices, and has been subjected only to normal use and exposure.

- Lifetime\* Warranty on playground steel and recycled posts, all stainless steel hardware, c-line fittings, and aluminum post caps
- 20-Year Limited Warranty on steel Shade structures
- 15-Year Limited Warranty on playground pipes, rungs, loops and rails, roto-molded plastics, HDPE plastic sheets, punched steel decks, and recycled decks
- 10-Year Limited Warranty on shade fabric and Ascend Rope Climber cable breakage
- 5-Year Limited Warranty on powder coat and netting cable
- 3-Year Limited Warranty on electronic play and Ascend Rope Climber flexible rubber belting
- 1-Year Limited warranty on moving parts, Shade cable, and materials not covered above

#### Limited Warranty: Structural Steel

SRP offers a \*Lifetime Limited Warranty on structural steel frames against failure due to rust-through corrosion under normal environmental conditions. Should the parts need to be replaced under the warranty, SRP will manufacture and ship new replacement parts at no charge for the first ten years, thereafter pro-rated at 50% for the second ten years and 25% from there on. Workmanship is warranted for a period of five years. This steel warranty shall be void if damage to the steel is caused by the installer or from physical damage, damage by salt spray or sprinkler systems, contact with chemicals, chlorine, pollution, misuse, vandalism, or any act of God.

#### Limited Warranty: Powder Coat

Superior Recreational Products offers a 5-year Limited Warranty for powder coating to the original purchaser. This Limited Warranty is for factory applied finish only. Damage occurring from shipping, erection, vandalism, accidents, or field modification is not covered in this limited warranty and will require field touch-up immediately and periodically thereafter. The owner must report any defect in powder coat at the time the installation is completed. Not covered by this Limited Warranty are acute angles,

The Limited Warranty for powder coating provides the following after a 5-year exposure period when applied according to the recommendations listed on the product's technical data sheet and appropriate surface preparation has been utilized.

- The coatings shall retain their original color with a  $\Delta E$  of <7.5 units for high chroma colors (yellows, reds, oranges, etc.) and a  $\Delta E$  of<5.0 units for low chroma colors, when tested in accordance with ASTM D 2244.
- The coating shall retain a minimum of 50% of its original gloss level after washing, when tested in accordance with ASTM D 523.
- The coating shall exhibit chalking no worse than numerical rating of 6, when evaluated in accordance with ASTM D 659-80.

#### Stainless Steel Series (Powered by Playdale Playgrounds)

Playdale Playgrounds warrants its products to the original customer to be free from structural failure due to defect in materials or workmanship during normal use and installation in accordance with the published specifications. The warranty shall commence on the date of the invoice and terminate at the end of the period on the full warranty statement. The warranty is valid only if the products are installed properly and in conformance of the specifications, installation guides, Playdale Playgrounds design layout, and properly maintained in accordance with the maintenance schedule provided within the installation instructions. Playdale Playgrounds reserves the right to accept or reject any claim in whole or in part. Playdale Playgrounds will not accept the return of any product without prior approval by Playdale management.

SRP quarantees the speakers, sound chips, and circuit boards used in the production of their electronic play products for 3 years, against electronic failure caused by manufacturing defects. This guarantee does not include failure as a result of any form of misuse, vandalism or neglect including, but not limited to accidental damage while changing the batteries or servicing the internal electronics, a failure to follow the battery replacement guide, the troubleshooting guide or the care and maintenance instructions for the electronics units.

#### Pricing, Cancellation, Return, and Shipping Policies

All prices are F.O.B. factor and do not include freight, installation, shipping and handling, surfacing, or applicable taxes. All prices listed were current at the time of printing and in U.S. currency. Prices are subject to change without notice. To view our return policy, please visit superiorrecreational products.com/returns. For information on Return Material Authorizations please call 1.800.327.8774. To view our shipping policy, please visit superiorrecreational products.com/shipping. For any further information, please call 1.800.327.8774.

\*For the purpose of this warranty, lifetime encompasses no specific term of years, but rather that seller warrants to its original customer for as long as the original customer owns the product and uses the product for its intended purpose that the product and all parts will be free from defects in materials and manufacturing workmanship. This warranty does not cover damage caused by vandalism, misuse or abuse, altered or modified parts, or cosmetic damage such as scratches, dents, or fading or weathering and normal wear and tear. This warranty is valid only if the structures are installed in conformity with instructions provided by Superior Recreational Products using approved Superior Recreational Products parts. Superior Recreational Products will deliver the repaired or replacement part or parts to the site free of charge, but will not be responsible for labor or the labor costs of replacement. Warranty claims must be filed within the applicable warranty period and accompanied by

#### **Color Options**

#### **Metal Colors**

Gloss

# Matte or Metallic ....

#### **Plastic Colors**



#### **Activity Panel & Panel Colors**





#### Shade Colors | More Available!



#### **Steel Deck Colors**



#### **Recycled Deck & Post Colors**



#### **Ascend Rope Colors**



#### **Belt Seat Colors**



#### **Color Schemes**





#### **Nature Trail**

- Brown
- Beige
- Spring Green
- Orange
- Beige



#### Earth

- Spring Green
- Blue
- Beige
- Brown
- Rivergum Green



#### Wilderness

- Green
- Beige
- White
  Light Green
- Brown
- Forest Green



#### Terra

- Burgundy
- Beige
- Spring Green
- Beige



#### Forest

- Burgundy
- Beige
- Green
- Beige



# Northern Lights

Dark Blue

Espresso

Vanilla

Brown

Beige

Cream

- Champagne
  Black
- Light Green
- Silver



#### Deep Ocean

- Bronze
- ChampagneWhite
- Sky Blue
- Blue
- Silver



- Champagne
- Green
- Spring Green
- Bronze
- Rivergum Green



#### Galaxy

- Dark Blue
- Butterscotch
- Champagne
  Black
- Midnight



# Monarch

- Champagne
- Black
- Orange
- Yellow
- Yellow



# Electric

- Chartreuse
- Champagne
- Blue
- White
- Silver

#### Santorini

- Blue
- Champagne
- Vanilla
- Beige

Wisteria

Champagne

Royal Purple

Periwinkle

Yellow

Purple

**Pistachio** 

Vanilla

Chartreuse

Burgundy

Beige

Lime

Beige



# Eclectic

Circus

Red

Yellow

Sky Blue

Yellow

- Chartreuse
- Orange
- Burgundy
- Champagne
- Steel Gray



#### **Spring Bloom**

- Sky Blue
- White
- Spring Green
- Orange
- Rivergum Green





#### **Spring Storm**

- Champagne
- Spring Green
- Sky Blue
- Black
- Lime



#### Reptile

- Metallic
- Yellow
- Spring Green
- Red
- White
- Rivergum Green



# Bronze

- Bronz
- Metallic

  Champagne
- Periwinkle
- Steel Gray



# NEW! Oasis

- O White
- Blue
- Spring Green
  Orange
- True Blue





3800 Edinburg Drive | Murrysville, PA 15668 15005 Scenic Ridge Drive | James Creek, PA 16657 sales@playgoco.com 1-833-4PLAYGO | 1-833-475-2946

playgoco.com





